

VOLUME 73 ISSUE 12 Dec. 2022

PPRAA Club Officers

Kyle Damon KD0TRD *
Derek Brown KØATV *
LD Steiner W0XLD *
Dick Kohlhaas W5UDM *
Jerre Redding, WAØBCM
Douglas Nielsen, N7LEM
LD Steiner W0XLD
Anthony Mitchell KE0LQK *
Dave Phillips N0DMP *
George Shaiffer KEØQCC *
Dave Molter AD0QD *
Jon Cashatt KJ0CFW
Craig Walker KEØRGP
Ken Hook K0KWJ
Michael Walter KE <mark>Ø</mark> TWK

* In final year of 2-year term

⁺One year officer position

All officers can be contacted at: boardmembers@ppraa.org

I received an email from Jim Bishop saying he will not complete his two-year term as board member.

We have recruited Dave Phillips, NØDMP, to fill the vacancy.

Monthly Ham Breakfast

New Day Café 5901 Delmonico Dr. Saturday, 7 January 2023

PPRAA Board Meeting (Dec. 12) at IHOP

3090 N Chestnut St, Colorado Springs, CO 80907.

PPRAA Holiday Party (Dec. 14) will be at Golden Corral, 1970 Waynoka Rd., Colorado Springs

– There will be both an online meeting via Zoom and in the restaurant. The business meeting starts at 7 PM, but get your dinner and beverage of choice and check in any time after 6 PM for a social hour. Club members check your email for info or email <u>Officers</u> to receive the Zoom information.

Postponed to 2025: 2020 ARRL Rocky Mountain Division Convention – Hamcon Colorado 2020

More info <u>here.</u>

PPRAA Winter Workshop

- December 29, 2022
- 1700-1930 hrs
- Library 21C CreateSpace
- Build a tape measure yagi
- materials provided for a fee
- limited seats, sign up info coming soon

PPRAA Fox Hunt (Tentative Date)

- Saturday, 14 Jan 2023
- Mobile Fox Hunt, Colorado Springs
- More info TBD.

Winter 2023 Hamfest

- Saturday January 21, 2023 (0800-1300)
- Thomas M. McKee 4H Building at The Ranch
- Loveland, Colorado
- More info here.

Winter Field Day 2023

- January 28-29, 2023
- PPRAA location TBD
- More info here.

The Swapfest

- Sunday February 22, 2023 (0900-1300)
- Adams County Fairgrounds
- Brighton, Colorado
- More info <u>here.</u>

Field Day

- Saturday, 24 June 2023 1200 to Sunday, 25 June 2023 1200
- See Field Day tab above

Albuquerque Duke City Hamfest and Convention

- September 15-17, 2023
- More info here.

PPRAA board meeting minutes, November 2022

Date/Time: Monday, 2022-11-07 1830 (6:30 PM) local Location: IHOP, 3090 N Chestnut St, Colorado Springs CO 80907 Attendees: Jim/KD0KQL, Daniel/KE0WJL, John/KD0SFY, Derek/K0ATV, Dave/N0DMP, LD/W0XLD, George/KE0QCC, Dick/W5UDM, Jon/KJ0CFW, Anthony/KE0LQK, Ken/K0KWH, David/AD0QD, Kyle/KD0TRD Minutes:

- Silent keys
 - Raleigh's (N4HYF) wife Anne
- Secretary report: LD/W0XLD
 - Volunteer list
 - Girl Scouts: Be Prepared, Not Scared (2022-10-23)
 - Derek/K0ATV
 - Dick/W5UDM
 - Kathy/KE0GVT
 - Rick/KE0GVU
 - Kyle/KD0TRD
 - LD/W0XLD
 - Falcon AeroLab (2022-11-02)
 - David/AD0QD
 - LD/W0XLD
 - Community Emergency Preparedness Fair at the Church of Jesus Christ of Latter-Day Saints, Falcon, CO (2022-11-05)
 - Dave/N0DMP
 - Derek/K0ATV
 - Ken/K0KWH
 - Kyle/KD0TRD
 - LD/W0XLD
 - Membership stats
 - 246 members total; 8 unlicensed; 133 ARRL members; 22 in their free year
 - Attendance at October membership meeting: 32 in person, 16 on Zoom
 - Derek/K0ATV made motion to approve minutes; Dave/N0DMP seconded; vote passed.
- Treasurer report: Dick/W5UDM
 - Approved reimbursing Derek/K0ATV for \$100 for purchasing the DX Engineering gift card for LD
 - ARRL scholarship: our contribution was not awarded to anyone this year because no applicants met our terms of preference. After discussion, Dick will

write to ARRL to ask them for a "standard" for terms of preference, then ask at the next board meeting whether we should give more money for another scholarship donation.

- VE team report: Jon/KJ0CFW, Dennis/N0ABC, Kyle/KD0TRD
- Webmaster report: Doug/N7LEM
- Zero Beat report: Jerre/WA0BCM
- PPARES report: John/KD0SFY
 - John announced the Salvation Army Thanksgiving day meal distribution mission; asked for a volunteer for Woodland Park location. These roles are for working radios only; no meal delivery or serving.
- VP report: Derek/K0ATV
 - Megafest: July 22 is the target date for 2023.
 - Derek will ask at the membership meeting for \$4000 for prizes, \$1500 for location rental.
- President report: Kyle/KD0TRD
 - Zoom license: options listed were to reimburse John for use of his Zoom license, or start using Doug's license. George moved to reimburse John \$149 so we could keep using his license, as he is the usual operator for Zoom during meetings. Derek seconded. Vote carried.
 - Monthly meeting location: Golden Corral is open again; they offer more American food and lower price. Jon moved to announce a relocation of the monthly membership meeting to Golden Corral starting in December; Dave seconded; vote carried.
 - Winter workshop ideas: Library 21C was listed as a candidate location; also Ken's workshop.
 - NCARC hamfest (2023-01-21), Larimer county fairgrounds, Loveland CO: no one volunteered at this time.
- Volunteer opportunities
 - Fall/winter fox hunt: Derek and Kyle volunteered as foxes for the second week of January, 14th or 15th to be determined. Ken volunteered to help again as well. Discussion consensus was that this should be another driving fox hunt with wider area, allow people to stay warm in running vehicles most of the time.
 - Christmas party: discussion consensus was to make the December membership meeting into a Christmas party. Emphasize bringing significant others.
 - LD moved to allocate \$250 for additional door prizes, \$100 for significant-other-only door prizes. Ken seconded; vote carried.
 - Winter field day, 2023-01-28 2023-01-29
 - David will ask Northrop Grumman if we can use their parking lot again
 - Derek will bring a transceiver

- Ken will bring a hex beam antenna, end fed antenna, and offer his 5th wheel trailer as a station
- LD will bring a camper, G5RV antenna, and canopy with walls.
- Dick volunteers to procure a portable toilet, as he did for summer field day.
- Other new business
 - Anthony is back to working on ARRL grant.
- Adjourn
 - George moved, David seconded, vote carried.

Club business at membership meeting

• Derek asked for \$4000 for Megafest prizes. Mike/WV7T made the motion; Jim/KD0KQL seconded; vote carried.

LD Steiner / W0XLD PPRAA Secretary

My PPRAA Field Day 2022 By Derek / KOATV

It was a dark and stormy night... No, actually that's not how it started at all. Although that might be a tad bit of foreshadowing.

Friday morning I arrived onsite at Northrop Grumman, between the COS airport and the new Amazon Megaplex, at approximately 9am. Ken / K0KWH was already there landing the mothership (his super huge 5th wheel RV) and a few others were onsite starting to get our vehicles staged and the layout finalized. Kyle / KD0TRD had made a breakfast burrito run that morning to ensure that we had fuel in our tanks for the activities to come. The name of the game was to get all our RVs staged along the transition from parking lot to the field where the antennas would go, set up antennas and feed lines, radios, and our version of "tent city" to house the eating and information tables. It was sunny with a few small puffy clouds and very seasonable. We knew what was to come, and embraced our future destiny full of lightning and rain.

Setting up the antennas and radios was a straightforward affair. Having had a prior summer field day and a winter field day under my belt (and a few POTA and SOTA activations) I felt quite at home with the guys getting everything set up. We knocked it out and moved forward to the next tasks. I did a little testing with my radio in LD's / W0XLD trailer on FT8 and SSB and realized that for once, I had not forgotten anything. Best feeling in the world. Lesson #1, in hindsight, one must listen to Jim / KD0KQL when he says "I'm going to put some sunscreen on" and take that as sage advice to be heeded. I got a little too much sun from the day's activities! Later, a little bit of standard issue afternoon wind kicked up and we realized that our anchoring system for "tent city" needed beefed up. Trucks were moved into position, straps put in place, and various lengths of rope utilized. Lesson #2, if you use a pop up canopy in Colorado you better be sure how you deploy it can withstand some winds. Rope and cargo straps are a must! Saturday morning was still looking pretty dang sweet. Partly cloudy and nice. We chowed down on some of the left over breakfast burritos, coffee, and other necessities. I had slept in my pop up tent trailer, felt great, and was fully ready for Summer Field Day 2022. Soon after breakfast the winds started up again and there was an increased number of clouds. Yeah, it's coming eventually. We had quite a time getting Dave's / AD0QD carport tent set up for the Boy Scout's merit badge class shelter. I believe we had 6 or so guys fighting for our lives to keep that thing on the ground while we were putting the roof on as it was trying to fly to Pueblo. We got it handled and secured the structure to Dave and Ken's trucks. Another checklist item completed! John Bloodgood / KD0SFY got his go box and other informational goodies all set up, banners were hung, Doug / N7LEM got the kitchen all sorted out and staged. Things were looking good and on track. 12 noon was upon us! The official start for the event. We had my radio running out of LD's trailer, Ken's radio in his RV along with Jim / K3ILC and his rig (set up for heavy CW action), as well as Dave's radio set up as a GOTA station. We were running as 3A, which is three stations on emergency power. Generators and solar were utilized. We started off mic's and paddles blazing and had lots of folks willing to jump in and operate. It was truly a team effort from everyone who showed up. We had veteran operators, new operators, and even folks who had never even operated at all. Lesson #3, LD's laminated print outs of the contest exchange, section map, etc were absolutely invaluable. It is so easy to try and give your own callsign while we are supposed to be using AF0S, the club call. I do it too sometimes and those sheets help greatly.

Shortly after start up we were all loaded up with an outstanding lunch provided by Doug's efforts. Burgers, brauts, chips, and a slew of other goodies. If anyone onsite was hungry it was their own dang fault. If anyone thought lunch was good, they were wow'd again with supper. Some fantastic brisket and some member provided potluck items sealed the deal. Oooh, and those mini cupcakes! I immediately realized that it would take some serious operating to burn off those meals!

Remember that nasty weather that was slated to be in our futures? It arrived shortly after dinner. The winds kicked up, the sky gave rain, and lightning was dancing around our location. Pretty much everyone had their phones on some sort of weather / radar site at all times. Luckily no lightning came to visit us directly. That was a fantastic perk. We could see that the folks up in Monument and Pueblo were getting absolutely hammered, we got lucky. What do you do when it's raining and windy but the show must go on? Be very thankful that you have RV's to hide out in and keep going! LD and Ken's mobile abodes were cranking well into the wee hours. I packed it in at around 12:30pm and had callsigns dancing in my head until I finally drifted off to sleep. CQ CQ CQ This is AF0S, We are 3A in Charlie Oscar, AF0S, AF0S...

Sunday morning! It started off ok, and then the drizzly cold rain kicked in. When it wasn't raining, it was a horizontally driven thick wet mist. Weather happens and we still have an event to finish up. In chatting with Ken that morning apparently Jim had been cranking away on CW all night long. That man is a machine, and our final numbers would show it. Plus, CW contacts have a x2 multiplier which greatly helped our showing. Lesson #4, I saw this at the prior summer field day I was a part of as well. CW operators are the backbone of your field day points. Want to be a hero? Be a CW operator on field day. We continued rotating out operators and keeping the mic's hot until the final bell rang. Everyone then gathered in the "tent city" and we exchanged the attaboys and motivational speeches that were truly earned due to our efforts. After a group sigh of relief, we all jumped onto the next task and the site teardown was fast and furious. We were all cold, tired, and it was time to pack it in. While taking down the telescoping masts Kyle found that they were full of water, all the way to the top. Seems we got quite a bit of rain! I think it was around 2pm that I pulled chocks and started heading home.

All in all, weather included, this PPRAA Summer Field Day was an absolute blast. We had equipment challenges to overcome, insanity level weather, familiar faces, new faces, Boy Scouts earning merit badges, amazing food, a new location, as well as hard and fast radio operating. I can think of few better ways to spend a weekend, I absolutely love field ops. As I write this we don't yet have our final numbers for the event. That matters (it is a contest of sorts after all!), but the experience and hanging out with my friends and fellow club members will be what sticks with me in my memories, and was why I was there in the first place. I can't wait for Winter Field Day in January. It's going to be EPIC. PS: There were a great many of folks who contributed to making this awesome event happen. I can't list everyone but here's a few extra shout outs to Craig / KE0RGP, Jon / KJ0CFW, Tom / KF0F0F, George KE0QCC, James / KN4UDV, and to anyone and everyone who came out to learn, operate, support, or just stop in to say hi. Thank you all!

73 Derek / K0ATV / PPRAA VP



All,

All, Here are the quick statistics from our latest VE session and a 2022 annual report.

10 December, 2022 PPRAA VE Session - 13 Applicants:

6 New Technician1 New General3 Upgrade to General2 Upgrade to Amateur Extra1 Unsuccessful Upgrade

2022 statistics for the entire year:

106 Applicants and 125 Exams taken

50 New Technicians 7 New Generals 3 New Amateur Extras 16 Upgrades to General 14 Upgrades to Amateur Extra

11 Unsuccessful Technician exams

- 9 Unsuccessful General exams
- 3 Unsuccessful Amateur Extra exams

Our next VE session will be in 2023 on January 14th

All this is possible thanks to our great group of Volunteer Examiners!

73 Jon Cashatt, KJØCFW VE Team Leader Pikes Peak Radio Amateur Association Laurel VEC

AARRL Clean Signal Initiative on the horizon

By Dan Romanchik, KB6NU

In recent message to his Northwest Division membership, Mike Ritz, W7VO, described a new program that he's gotten the ARRL to take on—the Clean Signal Initiative. He writes:

"After a few months gathering support from the amateur community for the project, the ARRL Clean Signal Initiative (CSI) is finally getting off the ground. The Board's Programs and Services Committee approved the concept several months ago, and since then I have been canvassing some of the best known RF engineers in amateur radio to get their support and input. As a result, the team will be conducting our first Zoom call next week to lay out the next steps for the project. All I can say at this time is that there are some amateur radio "heavy hitters" behind this, and I believe will be a game changer for the ARRL.

For those that may be unaware of this project, here is a synopsis (or at least my vision):

- 1. The CSI gets the ARRL formally in the "technical standards" business. (Other technical organizations already do it: IEEE, UL, ASTM, and SAE, and others.) The ARRL currently tests new products to informal standards, with no real hard benchmarks for manufacturers to meet, other than the minimal standards outlined in FCC Part 97.307.
- 2. Creates and incorporates documented "best practice" standards and testing methodologies to ensure commercial amateur radio transmitters and amplifiers meet not only minimum FCC requirements for signal cleanliness, but push the envelope.
- 3. These new standards can be "home grown", or passed through the IEEE, but I think it's important they be also branded as "ARRL Technical Standards."
- 4. Test new commercial transceivers and amplifiers against these standards.
- 5. Certify the transmitters and amplifiers that pass the standards: "CSI certified by the ARRL."
- 6. Work with manufacturers to ensure compliance of those that don't. (Market pressure will drive this.)
- 7. Market the program to the amateurs through QST.
- 8. Work with manufacturers and social media experts to create training materials to teach hams how to set up their equipment to ensure the cleanest transmitted signals. (This education part is key!)"

Rob Sherwood, NC0B, of Sherwood Engineering, who is most well-known for his <u>ranking of receiver</u> <u>performance</u> (http://www.sherweng.com/table.html), is part of this effort. You can see a video of a talk that he gave recently to the Sutton & Cheam Radio Society by going to <u>https://youtu.be/IioApKRecrI</u>Error! Hyperlink reference not valid.

Based on my knowledge of how IEEE standards committees work, I stressed that the initiative should make every effort to get as many stakeholders—including manufacturers and users—involved as possible. Involving so many people may be cumbersome at times, but standards require consensus for them to be effective, and the only way to do that is to get everyone involved. I'd suggest that if you feel that you have something to contribute that you contact Mike directly. His email address is <u>w7vo@arrl.org</u>Error! Hyperlink reference not valid.

Dan Romanchik, KB6NU, is the author of the KB6NU amateur radio blog (KB6NU.Com), the "No Nonsense" amateur radio license study guides (https://KB6NU.Com/study-guides/), and often appears on the ICQPodcast (https://icqpodcast.com). When he's not worry about how clean his signal is, he operates CW on the HF bands and teaches ham radio classes.

Apply for a grant from the ARRL or ARDC

By Dan Romanchik, KB6NU

In our division director's September missive to the membership yesterday was this nugget:

ARRL IS CURRENTLY OFFERING GRANTS to fund amateur radio projects. This program, sponsored by the ARRL Foundation, is specifically for organizations and aimed primarily for education, licensing and support of ham activities. A special focus is on youth-related plans. We are now entering the last phase of this year's grant cycle, so the opportunity exists for your club or organization to submit a grant request. You can find the full details on the grant page of the ARRL web pages, check: <u>http://www.arrl.org/amateur-radio-grants</u>.

The ARRL accepts grant requests three times a year:

- February 1 February 28
- June 1 June 30
- October 1 October 31

Since this is September 1, you have two months to get your request in. As I've written before, our club was awarded \$1,500 to help us put up a tower for a club station at the Ann Arbor Hands-On Museum. The money is available. Go get it!

Get money from ARDC, too!

You can also get a grant for amateur radio projects from Amateur Radio Digital Communications (ARDC), the outfit I'm currently working for. ARDC grants money for projects that fall into one of the following three categories:

• Support and growth of amateur radio,

- Education, and
- Technical innovation.

ARDC has, for example, awarded grants to:

- An amateur radio club in Wisconsin (https://www.ampr.org/grants-old/grant-chippewa-valley-arcemergency-trailer-and-equipment/) for upgrading their repeater systems and building an emergency communications trailer that they will also use to promote amateur radio in their area.
- A California high school (https://www.ampr.org/grant-incorporaing-constructivism-and-the-makermentality-at-california-high-school/) whose computer science teacher will use the funds to purchase microcontrollers and transform his classroom into a maker space. With this equipment and facility, students will learn computer science by building their own projects.
- The M17 Project (https://www.ampr.org/grant-m17-open-protocol/), whose goal is to develop a new, open-source digital radio protocol by hams, for hams, and that is easy to understand and build on.

To be eligible for an ARDC grant, an organization must be a 501(c)(3) public charity or be sponsored by a 501(c)(3) public charity. Other eligible organizations include government entities, schools or universities, and international charities or nonprofits.

For more information on ARDC and how to apply for an ARDC grant, go to <u>https://www.ampr.org/apply</u>Error! Hyperlink reference not valid.

Dan Romanchik, KB6NU, is the author of the KB6NU amateur radio blog (KB6NU.Com), the "No Nonsense" amateur radio license study guides (https://KB6NU.Com/study-guides/), and often appears on the ICQPodcast (https://icqpodcast.com). He recently joined ARDC as their Content Manager. Among his responsibilities is spreading the word about all the cool things ARDC is doing for amateur radio.

EDITORS:

You can find an image of the ARRL Foundation logo at <u>https://www.kb6nu.com/wp-</u> <u>content/uploads/2019/07/arrl-foundation-425x174.png</u>Error! Hyperlink reference not valid.

An image of the ARDC logo is at https://www.ampr.org/wp-content/uploads/square-512.png

Double Fox Hunt

– On Saturday, Oct. 2, several PPRAA fox hunters used their radio direction-finding skills to track down two fox transmitters nestled in the foothills of northwest Colorado Springs. Kyle, KD0TRD, was the fox, and picked two locations with great views of the city. The weather was warm and sunny, and made this a great fall outdoor activity. Thanks to all participants for making this a fun event! **Subject:** [V7ARC] 2M Cubic Antenna **Date:** Oct 8, 2022 8:24 PM Good Evening, everyone.

As recommended by Aaron, KCØLGX....

Check out Fuzz the Pi Guy on YouTube. He's got lots of antenna videos.

Doug



Congratulations to Derek, K0ATV (right), for being the first fox hunter to locate both transmitters. He picked an SDRPlay receiver as his first-place prize, and here he receives the PPRAA fox hunt trophy from the previous champion fox hunter, Derek, N0DCW (left).





ISOTRON 15 The Bands Are Finally Open. http://www.isotronantennas.com

USE OF AN AMPLIFIER PART 2

Last article described some basics of a solid state RF amplifier. This time, a few facts about tube amplifiers.

Tube amplifiers are still in common use. It appears that the preference for tube amplifiers will be with us for a while.

Several of the tubes used are very rugged and durable devices. The life of many of these lasts for years even decades. This of course is if you operate it within its limits.

The tubes are mostly operated in a "grounded grid" configuration. What is a grid?

The grid would correspond to the gate on the MOSFET described in the last article. It turns the tube on, off or somewhere in between. It is the most delicate part of the tube. The current going through the grid should be monitored so it does not exceed its limits. Most amplifiers have a grid current meter, but not all.

The grounded grid amplifiers have the input at the cathode. This is normally the bottom of the tube and is closest to ground potential. This corresponds to the Source on a MOSFET. Biasing is usually at the cathode. There are other variations.

Bias is a set voltage that turn the tube partially on. When biased, there is normally a small current flow through the tube that can be seen on the Plate current meter. In standby, this current is off.

The RF from your transmitter is applied to the cathode through a matching circuit. Therefore, the power from the transmitter is added to the power of the amplifier.

The plate is where the high voltage is applied. This is a lethal voltage source. Extreme caution should be exercised when working on this part of the tube. The range of voltage is from 1200 volts and up. Common voltages are 2400 to 3500 volts and can deliver 1 amp. It can be fatal. This part of the tube corresponds to the Drain on a MOSFET.

From the Plate, the RF is sent through a matching circuit and then to the antenna. The impedance of the tube is high, therefore the matching circuit is used for the 50 ohms needed for the antenna.

If it a glass tube, it glows in the dark. Tubes need a heater called a filament to work. The filament can be also the cathode or it can heat the cathode independently.

The current through a tube is much lower than that of a MOSFET. The voltage is much higher. Therefore the tube is considered a voltage amplifier and the MOSFET a current amplifier.

Tube amplifiers are usually a bigger piece of equipment than a solid state amplifier.

A tube amplifier is more forgiving to operator error. Especially when over driven or SWR is not real low. The tuned input and output circuits help.

It is personal choice which type of amplifier to use. Both types, solid state or tube, have advantages and disadvantages.

73, Ralph WD0EJA

BILAL COMPANY 137 MANCHESTER DR. FLORISSANT, CO. 80816 U.S.A PH/FX: 719/687-0650

wd0eja@isotronantennas.com

OUR EMAIL LIST IS ACQUIRED BY PERSONS WHO HAVE CONTACTED US IN THE PAST. IF YOU DESIRE NOT TO BE CONTACTED PLEASE EMAIL YOUR REQUEST. mailto: mailto: wd0eja@isotronantennas.com From ECHOLINK website:

What can I do with EchoLink?

EchoLink allows licensed Amateur Radio stations to connect to one another over the Internet. You can use EchoLink to connect your station (or your computer) over the Internet to other amateurs using the same software, and carry on a voice QSO. This greatly enhances the range and utility of mobile and portable VHF/UHF-FM stations, and also allows computerequipped hams to access distant repeaters directly.

You can access EchoLink either with a radio or a computer. If you are in range of an FM repeater or simplex station equipped with EchoLink, you can use DTMF commands from your radio to access the EchoLink network. If you are a licensed amateur with an Internet-connected PC, you can access EchoLink stations directly from your PC. How do I get started using it?


First, download the software from this Web site. Then, install the software on your PC, be sure you have a good Internet connection, and start it up to register your copy of the software. The final step is to provide proof of license so your callsign can be added to the system; see Validation for details. Then, you're ready to go.

Is EchoLink available for any platform other than Windows?

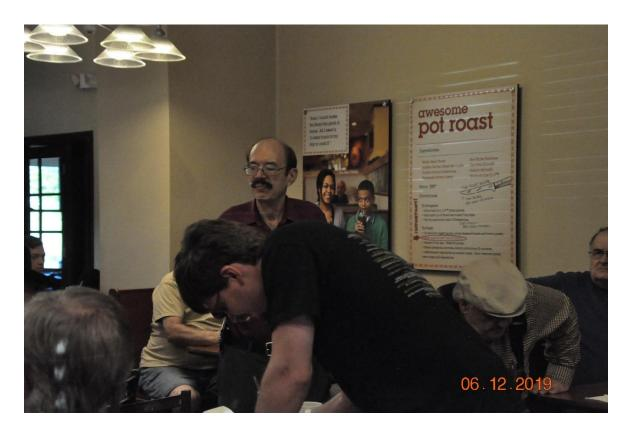
EchoLink is designed specifically to run under Microsoft Windows. Currently, there are no plans to offer versions of EchoLink for other platforms (except as noted below).

Is EchoLink available for smartphones and tables, such as an iPhone or an Android phone? Yes! An edition of EchoLink for the Apple iPhone and iPad is available, free of charge, at the App Store. For Android devices, please install EchoLink from Google Play.

73 KF0OTE







\$35 Application Fee

The majority of the FCC's revised Part 97 rules (adopted in December 2020) establishing new application fees become effective on April 19The FCC announced on March 19 that the amateur radio application fees, including those associated with Form 605 filings, would not become effective

until the "requisite notice has been provided to Congress, the FCC's information technology systems and internal procedures have been updated, and the Commission publishes notice(s) in the *Federal Register* announcing the effective date of such rules."

The \$35 fee, when it becomes effective, would apply to new, modification (upgrade and sequential call sign change), renewal, and vanity call sign applications, as well as applications for a special temporary authority (STA) or a rule waiver. All fees will be per application. Administrative updates, such as a change of mailing, email address, or name, are exempt.



It is expected that such fees will not become effective before

summer 2021. The FCC has stated that amateurs will have advance warning of the actual effective date, because it will publish such date in the *Federal Register*.

ARRL Volunteer Examiner Coordinator (VEC) Manager Maria Somma, AB1FM, said VECs and Volunteer Examiner (VE) teams will not have to collect the \$35 fee at exam sessions. Once the FCC application fee takes effect, new and upgrade applicants will pay the \$15 exam session fee to the VE team as usual, and pay the \$35 application fee directly to the FCC via the Fee Filer System or License Manager System. Somma said this information was provided in a <u>VE Newsletter</u> distributed this past week. "Further news and instructions will follow when we have them," she said

PPRAA 2 Meter Net Script

Version date: 2021-10-17

At 1955 hours (7:55 pm), announce:

The Pikes Peak Radio Amateur Association 2 meter net will start in five minutes, at twenty hundred hours. This is **[your call sign]**.

Begin the net at 2000 hours (8:00 pm):

Calling all radio amateurs. This is the Pikes Peak Radio Amateur Association Thursday evening 2 meter net. Tonight's net control station is *[your call sign]* and my name is *[your first name]*.

The PPRAA 2 meter net meets each Thursday evening at 20:00 hours [20 hundred hours] local time on the CMRG repeater, 147.345 MHz, positive offset, CTCSS tone of 107.2 Hz. In case of repeater problems or failure, the net will move to the 146.970 PPFMA repeater using CTCSS tone of 100 Hz, negative offset.

All amateurs are warmly invited to check-in and participate in this net. This is a directed net, so please go through Net Control to contact another station.

The purpose of this net is to announce PPRAA club business, upcoming events and activities, to discuss technical topics, to disseminate general information of interest to the amateur radio community and to practice formal net procedures. Please listen closely and follow the net control station's instructions.

When checking into the net, please give your call sign, your name, your location and if you have traffic for the net. Please speak slowly and clearly, Use correct ITU phonetics. It helps to repeat your call sign at the end of your check-in. Please be patient as net check-ins usually have a few doubles.

Take check-ins:

PPRAA Club Officers and Board Members please check-in now. [Acknowledge all check-ins.]

Portable stations and mobiles please check-in now. [Acknowledge all check-ins.]

Now, stations with suffixes starting with Alpha through Foxtrot. [Acknowledge all check-ins.]

Stations with suffixes starting with Golf through Lima. [Acknowledge all check-ins.]

Stations with suffixes starting with Mike through Romeo. [Acknowledge all check-ins.]

Stations with suffixes starting with Sierra through Uniform. [Acknowledge all check-ins.]

Stations with suffixes starting with Victor through Zulu. [Acknowledge all check-ins.]

Now all stations, with suffixes starting with Alpha through Zulu. [Acknowledge all check-ins.]

This is the PPRAA Thursday evening two-meter net, with **[your call sign]** as net control. Now we'll go to stations with traffic. **[Call on stations with traffic and lead discussion.]**

Are there any additional stations wishing to check in? Please call now. [Acknowledge all check-ins.]

Round-robin discussion:

This part of the net is for round-robin discussion. We will take comments from each station in turn, and we'd like to hear: have you been doing anything on the air, or working on any ham projects? Or perhaps you've heard some amateur radio news, or watched a YouTube video, you'd like to share with the net? Tell us what's new in your ham shack. *[Call all checked-in stations in turn.]*

[At least once every ten minutes:] This is the PPRAA Thursday evening two-meter net, with *[your call sign]* as net control.

Does anyone have any questions, comments, or requests for the net? Please call now. [Direct discussion.]

Wrap-up:

Last call for late check-ins, please call now. [Acknowledge all check-ins.]

You are invited to attend the PPRAA club meetings on the second Wednesday of each month. Social hour begins at 1800 (6:00 pm); the meeting begins at 1900 (7:00) pm. You may attend online on a Zoom meeting, and the online invite is emailed out to all members, or you may now attend in person, at Billy's Old World Pizza, 308 South 8th Street in Colorado Springs. That's on the southwest corner of US-24 and 8th Street, and we look forward to seeing you there.

In addition, the PPRAA has an Amateur Radio Operator's breakfast meeting on the first Saturday of each month, at a location posted on the PPRAA.org website.

PPRAA VE exams are held on the second Saturday of each month. Location is the Pikes Peak Regional Office of Emergency Management building located at 3755 Mark Dabling Blvd. Testing is at 1000 hours and the tests are currently free to take.

Our net control operator for next week will be [call sign of following week's net control].

The Pikes Peak Radio Amateur Association wishes to thank all the stations that joined us this evening, and the CMRG for the use of their 147.345 and 448.100 repeaters. I hope to hear you all next Thursday evening at 2000 hours (8:00 pm) for our next PPRAA two-meter net.

This is **[your call sign]** closing the net at **[time]** with a total of **[number]** check-ins. We are now returning the repeater to regular amateur use. 73 everyone! **[Your call sign]**, clear.



Figure: Steve/WGØAT operates HF phone from a SOTA summit in Colorado.

PIKES PEAK RADIO AMATEUR

ASSOCIATION AFOS



Radio	Confirm	ning QSO		4	,	UTC
	Frequency	MHz	Your	sigs:		
Transceiver:		Antenna:				
Operator:			_ (Grid:	DM78tt	
Mailing addres	ss: PO Box 16521, Co	lorado Spring	s, CO 8	80935		
Station Locati	on: Ellicott, CO	PSE	QSL	TNX		

Email: station@ppraa.org

Major Events

PPRAA Awards Program

I have been the Awards/Recognition committee chair for almost 20 years. Awards have been issued when applied for. I just reviewed my logs and found I qualified for the VUCC award with 116 grid squares worked on 6 meters. If folks will let me know what they have qualified for and fill out an excel log data sheet I will print out a very nice

certificate.

Certificates can be printed for regular achievements or a goal you set for yourself.

Mike WV7T Wv7t@aol.com

I am cutting back on my ham radio activities as other matters have arisen I must

concentrate on.

These I will be available to provide:

Technician and General class license <u>tutoring</u> Hands on skills Ham equipment and accessories

Club asset manager Award-Recognition program chairperson (We do have an awards program in PPRAA) Lots of advice

I can be contacted at 719-229-8610 or <u>wv7t@aol.com</u> Mike WV7T

	A ARRL
	(RER) the national association for Amateur Radio
	HEADQUARTERS, NEWINGTON, CONNECTICUT, U.S.A.
50	Charter of Affiliation
172	50 Years
	Whereas it is the desire of the ARRL to establish bonds of affiliation with noncommercial Amateur Radio organizations of kindred aims and purposes to make possible unity of action in matters affecting the welfare of Amateur Radio and lend mutual strength; and Whereas
C	Pikes Peak Radio Amateurs Association
X	has declared its sympathy with and allegiance to the aim's and policies of the League in its efforts to strengthen and advance Amateur Radio Communication and Experimentation, and has expressed its willingness and desire to cooperate therein:
S	<i>Now Therefore</i> , under the policies of its Board of Directors, the ARRL as of this date hereby declares the said organization to be an affiliated body, and issues this charter in token thereof.
E	
	November 20, 1951 Aand Summer Air Heger 55

This was 2001 when PPRAA was 50 year ARRL affiliation. This year 2021 is 70 year PPRAA affiliation. Nice job folks.

July 25, 2001

JOHN C. KANODE Nam. NOE messionn RODNEY. J. STAFFORD WIRDON, VICE PRESIDENT MITERNATIONAL, AFRAINS JANES E. McCOBB WILLU, TEAUINE NIC BARRY J. SHELLEY NIVYS, CREFT NANCOLL OFFICER

OFFICIAL JOURNAL

JIM HAYNIE

JOEL M. HARRISON W5ZN. FIRST VICE PRESIDI KAY C. CRAIGIE

Pikes Peak Radio Amateur Assoc 1420 North Gate Rd Colorado Springs CO 80921-3025

Dear Sidney: W 1/28/01

Congratulations on 50 years of affiliation with the ARRL! We have prepared a special certificate to commemorate this achievement. The certificate will be mailed to you directly, or sent to your Division Director. If a certificate is not enclosed with this letter, your Division Director, or another League Official, will present it to your club. The League Official selected for presenting the certificate to your club will contact your Club President or ARRL Liaison to make arrangements.

The national association for AMATEUR RADIO

The League's affiliated clubs have been the backbone of organized Amateur Radio for more than 80 years. Amateur Radio classes, TVI committees, equipment exchange and camaraderie are just a few benefits offered to club members. Your club, the League, and Amateur Radio as a whole have grown during our long association. Who knows what's in the future? We do know, however, that clubs like yours will continue to meet and shape the challenges and opportunities the Amateur Radio Service encounters daily.

We hope the next 50 years of affiliation will be as enjoyable and beneficial as the first 50!

73.

Margu Bourgain, KB1D10 Margie Bourgoin, KB1DCO Club & Educational Correspondent

AMERICAN RADIO RELAY LEAGUE ADMINISTRATIVE HEADQUARTERS *225 MAIN STREET - NEWINGTON, CONNECTICUT, USA 06111-1494 TELEPHONE 800-9900 - FXX 890000 - 80X 890000

2021 is the 70th year of PPRAA ARRL affiliation. That is a long time!

You shop. Amazon gives.

I'm somewhat dismayed that there are only 18 households contributing via their King Soopers accounts. Seems that many people had obtained the KS gift cards several years back, before they changed it to simply being a selection on their account.

Perhaps we should try to make it clearer just how it's done.

- 1) Go to kingsoopers.com.
- 2) Log in to your account.
- 3) Scroll down to, and select Community Rewards.

4) Search for and Add 'Pikes Peak Radio Amateur Association Inc.' (Organization Number MK867) as your target.

That's all it takes.

It shows (me) that I contributed \$18.85 last quarter. So, I guess mine made up slightly more than 10% of the total.

(Of course, maybe some PPRAA members could be directing contributions to another organization.)

Dennis

Amateur Radio Emergency Links Info

Amateur Radio and Emergency Communications https://alertfind.com/amateur-radio-and-emergency-communications/

Disaster Preparedness on a Budget
https://couponfollow.com/research/disaster-preparedness-on-a-budget

From the annals of PPRAA history

November 1983:

Darla WBØDUV, ARRL ACC, came down from Denver to congratulate the club on its Special Service Club status effective September 28, 1983, and its status as the first Colorado club carrying that status. The club will spend \$15 for a hot stamp badge to be made with the club logo, and personal badges can be made for 70 cents plus 10 cents per letter. Mark WB9NFE of the National Guard is looking for ham help in their RTTY section. A motion was passed to have the club look into meeting at the Nazarene College. Elections were held, and Joe N9ENM is our new president. The board recommended a calling tree to notify club members of time-sensitive issues. The board is considering a "life" membership for club members, with a portion going towards a scholarship fund. The Chapel Hills Mall demonstration will be held on November 11 and 12. A liability insurance policy is required, and the club will purchase a \$1,000,000 policy. The November program will be on the Red Cross.

Parker Radio Association

PPRAA Team, Be sure to join us for our weekly nets Monday and Tuesday evenings!

First, Monday, at 8:30pm, on D-Star XRF223B, the PRA holds its D-Star net. There is plenty of conversations from everything digital to the latest projects and devices... from DStar / DMR / Fusion / Brandmeister / Hotspots, and even CW. This can be accessed via your local hotspot. Also, many have linked via the W0CDS 2M repeater as well. Considering our K0PRA repeater is being relocated, using the W0CDS 2M side would be best (please follow common/courteous practice when linking).

Second, at 8:00pm on Tuesday, is the PRA weekly analog net on the WOCFI 448.675 – (100Hz) repeater. This is a great way to catch up on the happenings of the PRA and is a great environment to ask any question related to the hobby or to give yourself some bragging rights on a recent license, upgrade, or new piece of equipment.

We'll see you on the air! 73, KØPRA Your Friends at the Parker Radio Association www.facebook.com/parkerradioassociation parkerradio.org @ParkerCORadio

ARRL Outgoing QSL Bureaus

www.arrl.org/outgoing-qsl-service

ARRL affiliated-club stations may use the service when submitting club QSLs for its members in bulk ("pooling" their members cards together in one package) by indicating the club name inside the package. Club secretaries should check club affiliation on the ARRL web site to ensure that their affiliation is current. In a "pooled" package, each club member using this service <u>must also be an ARRL member</u>. Cards should be sorted "en masse" by prefix and a proof of membership should be enclosed for each ARRL member. QSLs for unaffiliated club calls may also be sent via the outgoing bureau to foreign destinations if the trustee of the club call is a member in good standing. The trustee's proof of membership must be included with the club call-QSLs.



Here are the statistics from our March 12, 2022 VE session.

Our next session will be on Saturday April 09, 2022.

March 12, 2022 PPRAA VE Session - 10 Applicants:

6 New Technician 2 Upgrade to Extra 1 New Extra 1 Unsuccessful --73

Dennis Major, NØABC Laurel ARC VEC, Regional Coordinator #10 / Ø (CO, IA, KS, MN, MO, ND, NE, SD) Pikes Peak Radio Amateur Association VE Team Leader

PPRAA VE EXAMS

(MONTHLY)

PPRAA VE session has relocated and will be held at 10:00 am on the second Saturday of the month at Pikes Peak Regional Office of Emergency Management 3755 Mark Dabling Blvd, Colorado Springs, CO 80907, USA Organizer: <u>Ve@ppraa.org</u>

TESTING IS FREE. Applicants will need the following items at the session:

- **1.** A valid PHOTO ID, driver's license preferred (if you do not have a valid photo ID, please call for alternative identification requirements).
- 2. Your FRN NUMBER (Please obtain in advance of the session).
- 3. A copy of your amateur radio license (if any).

4. The ORIGINAL of any relevant CSCEs you have AND a PHOTOCOPY for the VE Team to keep.

PPRAA VE Team policy, as with many VE Teams, is to not allow same day retests on failed exams. Anyone passing their Technician Class examination at a PPRAA test session will receive a free year's membership to the Pikes Peak Radio Amateur Association.

Jim Bishop kd0kql@hotmail.com, 719 332-5283, 000PPRAA VE Contact



MARC VE EXAMS

(January, March, May, July, September, November)

The Mountain Amateur Radio Club (MARC) VE Team conducts VE exam sessions in Woodland Park every odd month at 10 am on the first Saturday in the Community Meeting Room of the Woodland Park Library, 218 East Midland Avenue. The MARC VE Team is affiliated with the ARRL/VEC and examinations for all classes of license will be offered.

Full information, including driving directions to the Woodland Park Library, is available under "VE Sessions" on the MARC website at


http://www.nx0g.org/ve.html or contact Wes Wilson (KØHBZ) at <u>k0hbz@arrl.net</u> or call (719) 687-8758.

If attending, please BE SURE to bring the following items to the session:

A valid PHOTO ID, driver's license preferred (if you do not have a valid photo ID, please call for alternative identification requirements).

- 1. Your FRN NUMBER (now required this includes children Please obtain in advance of the session).
- 2. Your ORIGINAL amateur radio license (if any) AND a PHOTOCOPY for the VE Team to keep.
- **3.** The ORIGINAL of any relevant CSCEs you have AND a PHOTOCOPY for the VE Team to keep.
- 4. Cash, Check or Money Order for \$15 (standard ARRL VE Fee). Checks and money orders should be made out to MARC and covers all the different exams you wish to take at the VE session.

MARC VE Team policy, as with many VE Teams, is to not allow same day retests on failed exams. For already licensed hams, MARC members should be monitoring the MARC repeater system 146.820- or 448.650- (both 107.2 Hz) if you need help with talk-in. 73 Dean Buckhouse



The Successful Ham Radio Operator's Handbook

This new book is aimed at new or returning hams to help them understand the practical aspects of the hobby, how to use their radios, build antennas and baluns, and get on the air successfully. In it you will find explanations of how the various parts of your ham radio - the transmitter and receiver – work, plus how these are being implemented using software defined radio technology. Operating techniques for VHF/UHF repeaters, HF radio DXing techniques, and the new digital modes are covered. Radio propagation, antennas, transmission lines, SWR and the mysteries of baluns are explained. Building your HF station, choosing a radio, connecting your radio to a computer, and mobile and portable operation are extensively covered.

Both the pdf and spiral-bound printed versions are available from Lulu.com, and the print copy is also sold by DX Engineering. You can find them via the links below:

http://www.ke7x.com/successful/ordering-the-successful-ham-radio-operator-s-handbook

Here is a link that describes the book in more detail:

http://www.ke7x.com/successful

Follow us on <u>www.facebook.com/KE7XBOOKS</u> to keep up-to-date on book news and to be notified of book discounts at www.lulu.com.

This book has 267 pages, 211 figures and diagrams, and 53 tables of data to make understanding the sometimes complicated ham radio operations much easier. The book follows KE7X's philosophy of presenting material in several forms to accommodate people with different learning styles -- reading, visualizing, hands-on -- with the many figures and text explanations and there are hands-on exercises throughout the book that can help you learn more about your particular radio.

Follow us on <u>www.facebook.com/KE7XBOOKS</u> to keep up-to-date on book news and to be notified of book discounts at www.lulu.com.

One instructor for new and advanced ham classes has said, "This book is exactly what is needed. I've seen some other books targeting the new hams that are less than satisfying both technically and in content but this one is right on the mark and covers so much information that I so often get asked about, during and after teaching classes."

Here are more details on the content:

- With nearly 110 years of ham radio experience between them, the authors are still excited about the challenges this wonderful hobby offers. *The Successful Ham Radio Operator's Handbook* will guide you when exploring some of these.
- Its goal is to help new operators and returning old-timers learn about the breadth of exciting ham radio activities and challenges available today.
- It answers the question "Why is ham radio relevant in the Internet age?"
- It covers a wide range of topics, helping the reader to understand the excitement of different facets of ham radio and to choose a challenging and exciting activity to pursue.
- It helps the reader better understand how the radio works. Many hams only use a small fraction of the features of their radio. For example, if you understand how a noise blanker or a roofing filter or the AGC works, you will be able to more easily use these, and other, features of your radio to your benefit.
- It provides exercises designed to apply the knowledge to cement your understanding of how your radio works without being radio-specific. It is good for all makes and models.
- It helps the reader get enough background to understand much of the jargon hams who pursue special activities, such as the various digital modes, VHF contesting and moon bounce. It quickly takes the novitiate reader to higher level of understanding and provides URLs and websites that help the reader go deeper into new interests.
- Antennas remain a key area where all hams can still successfully experiment and create a key part of their station. This book provides information to help new hams get started cutting their own verticals and dipoles. It explains why some popular multiband antennas may have compromises that impact performance.
- It gives practical guidelines about choosing transmission lines and building and using baluns and chokes.
- Digital modes such as RTTY, PSK and the new WSTJ modes are explained. The computer-to-radio connections needed for these modes are discussed and illustrated.
- Many hams are motivated by public service and emergency preparedness. This book describes typical local emergency organizations and national networks.
- Hams who like to operate while traveling will find practical information on reciprocal international agreements and how to get permission to operate legally.

Online Practice Test Sites



Study for your Amateur Radio License exam:

<u>Technician (2018-2022)</u> <u>General (2019-2023)</u> <u>Amateur Extra (2019-2020)</u> <u>Other...</u>

HamExam.org Amateur Radio Practice Exams

Log in using Error! Hyperlink reference not valid. or click register to create an account. If

this is your first visit to the site, please read my brief **introduction**.

QRZ.COM https://www.qrz.com/hamtest/

Eham https://www.eham.net/exams/

AA9PW.COM

Membership Application
Pikes Peak Radio Amateur Association, Inc.
P.O. Box 16521, Colorado Springs, Colorado 80935

Name	Nickname				
Email address		Address			
Telephone					
City	State	Zip			
Call Sign Licen	se Class				
Are you an ARRL Member? " Yes '	" No				
Additional family members residi	ng at same address				
Name	Call	Class	ARRL: "Y "N		
Name	Call	Class	ARRL: "Y "N		
Name	Call	Class	ARRL: "Y "N "		
	" Family	Membership \$1	8/yr		
" Full Membership \$15/yr					

Mail to: PO Box 16521, Colorado Springs, CO 80935, with check or money order or Scan and email to treasurer@ppraa.org, and pay with Paypal on www.ppraa.org or Deliver to PPRAA Treasurer in person