

#### VOLUME 73 ISSUE 11 Nov. 2022

#### PPRAA Club Officers

President Steiner, LD WØXLD

Vice President Brown, Derek KØATV +

Secretary Mitchell, Anthony KEØLQK +

Treasurer Dick Kohlhaas, W5UDM+ Ø-Beat Editor Jerre Redding, WAØBCM Webmaster Douglas Nielsen, N7LEM

Past President Don Dubon, N6JRL

Board John Bloodgood, KD0SFY \*

Board Damon, Kyle KDØTRD

Board Molter, Dave ADØQD

Board Shaiffer, George KEØQCC

Board Dave Phillips, N0DMP

Board Mikr Walter KEØTWK \*
Board Daniel Burtis, KEØWJL \*
Board Walker, Craig KEØRGP \*

All officers can be contacted at: <a href="mailto:boardmembers@ppraa.org">boardmembers@ppraa.org</a>

<sup>\*</sup> In final year of 2-year term

<sup>&</sup>lt;sup>+</sup>One year officer position

#### **Monthly Ham Breakfast**

## Black Bear Diner 975-A N. Academy Blvd Saturday, 3 December

PPRAA Board Meeting (Nov. 14) at IHOP 3090 N Chestnut St, Colorado Springs, CO 80907.

## PPRAA General Membership meeting (Nov. 9) will be at King Buffet located at 801 N Academy

– There will be both an online meeting via Zoom and in the restaurant. The business meeting starts at 7 PM, but get your dinner and beverage of choice and check in any time after 6 PM for a social hour. Club members check your email for info or email Officers to receive the Zoom information.

## Postponed to 2025: 2020 ARRL Rocky Mountain Division Convention – Hamcon Colorado 2020

More info here.

#### Winter 2023 Hamfest

- Saturday January 21, 2023 (0800-1300)
- Thomas M. McKee 4H Building at The Ranch
- Loveland, Colorado
- More info here.

#### **Field Day**

- Saturday, 24 June 2023 1200 to Sunday, 25 June 2023 1200
- See Field Day tab above

#### **Albuquerque Duke City Hamfest and Convention**

- September 15-17, 2023
- More info here.

I received an email from Jim Bishop saying he will not complete his two-year term as board member.

We have recruited Dave Phillips, NØDMP, to fill the vacancy.

Here is the revised election roster:

#### PPRAA 2022 Election Candidates (revised 10/8/22)

#### For one-year terms:

President: Kyle Damon, KDØTRD (currently board member)

Vice-President: Derek Brown, KØATV (incumbent) Secretary: Anthony Mitchell, KEØLQK (incumbent) Treasurer: Dick Kohlhaas, W5UDM (Incumbent)

Board Member: LD Steiner, WØXLD, (currently president)

Board Member: Dave Phillips, NØDMP

#### For two-year terms:

Board Member: Craig Walker, KEØRGP (incumbent) Board Member: Mike Walter, KEØTWK (incumbent)

Board Member: Jon Cashatt,, KJØCFW Board Member: Ken Hook, KØKWH

The following current board members will be starting the final year of a two-year term:

George Shaiffer, KEØQCC Dave Molter, ADØQD

#### PPRAA board meeting minutes, October 2022

**Date/Time:** Monday, 2022-10-10, 1830 (6:30 pm) local

Location: IHOP, 3090 N Chestnut St, Colorado Springs CO 80907

**Minutes:** 

- Silent keys
  - Mike Proctor, KB0IAP (ARES participant, PPFMA board member)
    - Jim/KD0KQL volunteered to give a brief eulogy at the membership meeting.
- Secretary report: Anthony/KE0LQK
  - Volunteer list
    - Work party for estate disposition:
      - Roger/K0KRG

- Jim/KD0KQL
- Jim/K3ILC
- Jim/KN4UDV
- David/AD0QD
- LD/W0XLD
- George/KE0QCC
- Michael/KE0TWK
- Dick/W5UDM
- Kyle/KD0TRD
- Jon/KJ0CFW
- Tim/WB6GTV
- Ray/KD8EQA
- Elmering a potential new ham, and several others
  - David/AD0QD
- Finalizing a large estate sale
  - Jim/KD0KQL
- Treasurer report: Dick/W5UDM
- VE team report: Jon/KJ0CFW
- Webmaster report: Doug/N7LEM
  - Doug also presented a report on the Rocky Mountain Ham Convention in Cheyenne, WY.
- Zero Beat report: Jerre/WA0BCM
- PPARES report: John/KD0SFY
  - John reported two upcoming ARES events: the Colorado Springs Marathon, and Salvation Army meal delivery opportunities on Thanksgiving.
- VP report: Derek/K0ATV
- President report: LD/W0XLD
  - New relationship possible with local Girl Scout troop reaching out for a presentation
    - Dick/W5UDM and Kyle/KD0TRD volunteered to help with reviewing presentation material as LD/W0XLD puts together an outline.
    - David/AD0QD volunteered to research badge requirements for girl scouts.
  - Mentorship opportunities incoming
    - Richard Mack's email on 10-09, for example
      - David/AD0QD volunteered to respond to him
      - LD/W0XLD volunteered to provide one of the Stu Turner books to David for him to pass on to someone he's mentoring.
- Estate disposition projects: Jim/KD0KQL
  - Current status of projects: Norbert's storage unit contents are sold.
     Jim/KD0KQL found a specialty tube buyer and also an estate buyer. These

- points-of-contact can be passed on to other estate disposition seekers in the future.
- What to do about new incoming requests: Daniel proposed that the club should adopt a policy of finding takers for items before committing to removing them.
  - Dick/W5UDM had a request to remove a beam antenna; he will announce it to the club at the membership meeting and if a taker is found, pass on the contact information to those wanting it.
- Board/officer elections: Dick/W5UDM
  - o Current slate
  - o Ballots needed: Dick/W5UDM volunteered to print 40+ ballots.
  - Establishing a quorum: 37 are needed. In last month's meeting, we had 29 in attendance + 11 on Zoom, so we need to ensure Zoom attendees are given the opportunity to vote too. They are likely to be needed for the quorum.
  - o If it's uncontested or only 1 or 2 slots contested, would anyone like to give a short presentation? No volunteers.
- Volunteer opportunities
  - Jamboree On The Air is Saturday, October 15
    - David/AD0QD and Anthony/KE0LQK secured location, established time: Palmer Park, parking lot 1, grassy area next to baseball field.
       David requested that others can bring antennas and radios to test.
    - Fox needed for fox hunt demonstration: LD/W0XLD to ask Derek/K0ATV to bring his fox.
    - David/AD0QD volunteers to bring EZ-Up canopy, tables/chairs, JOTA banner, jugs of water as ballast for canopy. John/KD0SFY to bring gobox and ARES display. LD/W0XLD to bring solar panels and banner.
- New business
  - George/KE0QCC has a flagpole for Ranger (Ellicott club station host), but needs a volunteer with a long trailer to transport it out to site. George will make announcement to club at membership meeting.
  - Zoom account
    - Reimbursement to John for use of his account may be authorized by the board if John provides the amount.
    - Doug has a Zoom account that he is offering to the club for use at the meetings.
- Adjournment: Dick/W5UDM made the motion, Jim/KD0KQL seconded, vote carried.

--

Please send any corrections or updates to me individually. Thank you! LD Steiner / W0XLD PPRAA Secretary October 08, 2022 PPRAA VE Session - 5 Applicants:

- 1 New Technician
- 1 New General
- 1 Upgrade to General
- 2 Upgrade to Amateur Extra
- 0 Unsuccessful

Next session is this Saturday November 12, 2022.

### My PPRAA Field Day 2022

#### By Derek / KOATV

It was a dark and stormy night... No, actually that's not how it started at all. Although that might be a tad bit of foreshadowing.

Friday morning I arrived onsite at Northrop Grumman, between the COS airport and the new Amazon Megaplex, at approximately 9am. Ken / K0KWH was already there landing the mothership (his super huge 5<sup>th</sup> wheel RV) and a few others were onsite starting to get our vehicles staged and the layout finalized. Kyle / KD0TRD had made a breakfast burrito run that morning to ensure that we had fuel in our tanks for the activities to come. The name of the game was to get all our RVs staged along the transition from parking lot to the field where the antennas would go, set up antennas and feed lines, radios, and our version of "tent city" to house the eating and information tables. It was sunny with a few small puffy clouds and very seasonable. We knew what was to come, and embraced our future destiny full of lightning and rain.

Setting up the antennas and radios was a straightforward affair. Having had a prior summer field day and a winter field day under my belt (and a few POTA and SOTA activations) I felt quite at home with the guys getting everything set up. We knocked it out and moved forward to the next tasks. I did a little testing with my radio in LD's / W0XLD trailer on FT8 and SSB and realized that for once, I had not forgotten anything. Best feeling in the world. Lesson #1, in hindsight, one must listen to Jim / KD0KQL when he says "I'm going to put some sunscreen on" and take that as sage advice to be heeded. I got a little too much sun from the day's activities! Later, a little bit of standard issue afternoon wind kicked up and we realized that our anchoring system for "tent city" needed beefed up. Trucks were moved into position, straps put in place, and various lengths of rope utilized. Lesson #2, if you use a pop up canopy in Colorado you better be sure how you deploy it can withstand some winds. Rope and cargo straps are a must! Saturday morning was still looking pretty dang sweet. Partly cloudy and nice. We chowed down on some of the left over breakfast burritos, coffee, and other necessities. I had slept in my pop up tent trailer, felt great, and was fully ready for Summer Field Day 2022. Soon after breakfast the winds started up again and there was an increased number of clouds. Yeah, it's coming eventually. We had quite a time getting Dave's / AD0QD carport tent set up for the Boy Scout's merit badge class shelter. I believe we had 6 or so guys fighting for our lives to keep that thing on the ground while we were putting the roof on as it was trying to fly to Pueblo. We got it handled and secured the structure to Dave and Ken's trucks. Another checklist item completed! John Bloodgood / KD0SFY got his go box and other informational goodies all set up, banners were hung, Doug / N7LEM got the kitchen all sorted out and staged. Things were looking good and on track. 12 noon was upon us! The official start for the event. We had my radio running out of LD's trailer, Ken's radio in his RV along with Jim / K3ILC and his rig (set up for heavy CW action), as well as Dave's radio set up as a GOTA station. We were running as 3A, which is three stations on emergency power. Generators and solar were utilized. We started off mic's and paddles blazing and had lots of folks willing to jump in and operate. It was truly a team effort from everyone who showed up. We had veteran operators, new operators, and even folks who had never even operated at all. Lesson #3, LD's laminated print outs of the contest exchange, section map, etc were absolutely invaluable. It is so easy to try and give your own callsign while we are supposed to be using AF0S, the club call. I do it too sometimes and those sheets help greatly.

Shortly after start up we were all loaded up with an outstanding lunch provided by Doug's efforts. Burgers, brauts, chips, and a slew of other goodies. If anyone onsite was hungry it was their own dang fault. If anyone thought lunch was good, they were wow'd again with supper. Some fantastic brisket and some member provided potluck items sealed the deal. Oooh, and those mini cupcakes! I immediately realized that it would take some serious operating to burn off those meals!

Remember that nasty weather that was slated to be in our futures? It arrived shortly after dinner. The winds kicked up, the sky gave rain, and lightning was dancing around our location. Pretty much everyone had their phones on some sort of weather / radar site at all times. Luckily no lightning came to visit us directly. That was a fantastic perk. We could see that the folks up in Monument and Pueblo were getting absolutely hammered, we got lucky. What do you do when it's raining and windy but the show must go on? Be very thankful that you have RV's to hide out in and keep going! LD and Ken's mobile abodes were cranking well into the wee hours. I packed it in at around 12:30pm and had callsigns dancing in my head until I finally drifted off to sleep. CQ CQ CQ This is AFOS, We are 3A in Charlie Oscar, AFOS, AFOS...

Sunday morning! It started off ok, and then the drizzly cold rain kicked in. When it wasn't raining, it was a horizontally driven thick wet mist. Weather happens and we still have an event to finish up. In chatting with Ken that morning apparently Jim had been cranking away on CW all night long. That man is a machine, and our final numbers would show it. Plus, CW contacts have a x2 multiplier which greatly helped our showing. Lesson #4, I saw this at the prior summer field day I was a part of as well. CW operators are the backbone of your field day points. Want to be a hero? Be a CW operator on field day. We continued rotating out operators and keeping the mic's hot until the final bell rang. Everyone then gathered in the "tent city" and we exchanged the attaboys and motivational speeches that were truly earned due to our efforts. After a group sigh of relief, we all jumped onto the next task and the site teardown was fast and furious. We were all cold, tired, and it was time to pack it in. While taking down the telescoping masts Kyle found that they were full of water, all the way to the top. Seems we got quite a bit of rain! I think it was around 2pm that I pulled chocks and started heading home.

All in all, weather included, this PPRAA Summer Field Day was an absolute blast. We had equipment challenges to overcome, insanity level weather, familiar faces, new faces, Boy Scouts earning merit badges, amazing food, a new location, as well as hard and fast radio operating. I can think of few better ways to spend a weekend, I absolutely love field ops. As I write this we don't yet have our final numbers for the event. That matters (it is a contest of sorts after all!), but the experience and hanging out with my friends and fellow club members will be what sticks with me in my memories, and was why I was there in the first place. I can't wait for Winter Field Day in January. It's going to be EPIC. PS: There were a great many of folks who contributed to making this awesome event happen. I can't list everyone but here's a few extra shout outs to Craig / KE0RGP, Jon / KJ0CFW, Tom / KF0FOF, George KE0QCC, James / KN4UDV, and to anyone and everyone who came out to learn, operate, support, or just stop in to say hi. Thank you all!

73 Derek / K0ATV / PPRAA VP



All,

Here are the quick statistics from our October 08, 2022 VE session and a partial report.

Since today is a Federal holiday I will not have newly granted callsigns until Wednesday at the earliest but I will send an additional email with the file for the October session with callsigns to match the names of the session's new licensees once their fees have been paid to the FCC and their new callsigns have been issued and added to the FCC database (especially for the Treasurer for verifying new licensee free 1-year memberships).

Our next session will be on Saturday November 12, 2022.

October 08, 2022 PPRAA VE Session - 5 Applicants:

- 1 New Technician
- 1 New General
- 1 Upgrade to General
- 2 Upgrade to Amateur Extra
- 0 Unsuccessful

#### AARRL Clean Signal Initiative on the horizon

By Dan Romanchik, KB6NU

In recent message to his Northwest Division membership, Mike Ritz, W7VO, described a new program that he's gotten the ARRL to take on—the Clean Signal Initiative. He writes:

"After a few months gathering support from the amateur community for the project, the ARRL Clean Signal Initiative (CSI) is finally getting off the ground. The Board's Programs and Services Committee approved the concept several months ago, and since then I have been canvassing some of the best known RF engineers in amateur radio to get their support and input. As a result, the team will be conducting our first Zoom call next week to lay out the next steps for the project. All I can say at this time is that there are some amateur radio "heavy hitters" behind this, and I believe will be a game changer for the ARRL.

For those that may be unaware of this project, here is a synopsis (or at least my vision):

- 1. The CSI gets the ARRL formally in the "technical standards" business. (Other technical organizations already do it: IEEE, UL, ASTM, and SAE, and others.) The ARRL currently tests new products to informal standards, with no real hard benchmarks for manufacturers to meet, other than the minimal standards outlined in FCC Part 97.307.
- 2. Creates and incorporates documented "best practice" standards and testing methodologies to ensure commercial amateur radio transmitters and amplifiers meet not only minimum FCC requirements for signal cleanliness, but push the envelope.
- 3. These new standards can be "home grown", or passed through the IEEE, but I think it's important they be also branded as "ARRL Technical Standards."
- 4. Test new commercial transceivers and amplifiers against these standards.
- 5. Certify the transmitters and amplifiers that pass the standards: "CSI certified by the ARRL."
- 6. Work with manufacturers to ensure compliance of those that don't. (Market pressure will drive this.)
- 7. Market the program to the amateurs through QST.
- 8. Work with manufacturers and social media experts to create training materials to teach hams how to set up their equipment to ensure the cleanest transmitted signals. (This education part is key!)"

Rob Sherwood, NC0B, of Sherwood Engineering, who is most well-known for his <u>ranking of receiver</u> <u>performance</u> (http://www.sherweng.com/table.html), is part of this effort. You can see a video of a talk that he gave recently to the Sutton & Cheam Radio Society by going to <a href="https://youtu.be/IioApKRecrIError!">https://youtu.be/IioApKRecrIError!</a> Hyperlink reference not valid.

Based on my knowledge of how IEEE standards committees work, I stressed that the initiative should make every effort to get as many stakeholders—including manufacturers and users—involved as possible. Involving so many people may be cumbersome at times, but standards require consensus for them to be effective, and the only way to do that is to get everyone involved. I'd suggest that if you feel that you have something to contribute that you contact Mike directly. His email address is w7vo@arrl.orgError! Hyperlink reference not valid.

_	_	_	_	_	_	_	_	_	_	_	_	_	_	_	_	_	_	_	_	_	_	_	_	_	_	_	_	_
_	_	_	_	_	_	_	_	_	_	_	_	_	_	_	_	_	_	_	_	_	_	_	_	_	_	_	_	_

Dan Romanchik, KB6NU, is the author of the KB6NU amateur radio blog (KB6NU.Com), the "No Nonsense" amateur radio license study guides (https://KB6NU.Com/study-guides/), and often appears on the ICQPodcast (https://icqpodcast.com). When he's not worry about how clean his signal is, he operates CW on the HF bands and teaches ham radio classes.

#### Apply for a grant from the ARRL or ARDC

By Dan Romanchik, KB6NU

In our division director's September missive to the membership yesterday was this nugget:

ARRL IS CURRENTLY OFFERING GRANTS to fund amateur radio projects. This program, sponsored by the ARRL Foundation, is specifically for organizations and aimed primarily for education, licensing and support of ham activities. A special focus is on youth-related plans. We are now entering the last phase of this year's grant cycle, so the opportunity exists for your club or organization to submit a grant request. You can find the full details on the grant page of the ARRL web pages, check: <a href="http://www.arrl.org/amateur-radio-grants">http://www.arrl.org/amateur-radio-grants</a>.

The ARRL accepts grant requests three times a year:

- February 1 February 28
- June 1 June 30
- October 1 October 31

Since this is September 1, you have two months to get your request in. As I've written before, our club was awarded \$1,500 to help us put up a tower for a club station at the Ann Arbor Hands-On Museum. The money is available. Go get it!

#### Get money from ARDC, too!

You can also get a grant for amateur radio projects from Amateur Radio Digital Communications (ARDC), the outfit I'm currently working for. ARDC grants money for projects that fall into one of the following three categories:

- Support and growth of amateur radio,
- Education, and
- Technical innovation.

ARDC has, for example, awarded grants to:

- An amateur radio club in Wisconsin (https://www.ampr.org/grants-old/grant-chippewa-valley-arc-emergency-trailer-and-equipment/) for upgrading their repeater systems and building an emergency communications trailer that they will also use to promote amateur radio in their area.
- A California high school (https://www.ampr.org/grant-incorporaing-constructivism-and-the-maker-mentality-at-california-high-school/) whose computer science teacher will use the funds to purchase microcontrollers and transform his classroom into a maker space. With this equipment and facility, students will learn computer science by building their own projects.

• The M17 Project (https://www.ampr.org/grant-m17-open-protocol/), whose goal is to develop a new, open-source digital radio protocol by hams, for hams, and that is easy to understand and build on.

To be eligible for an ARDC grant, an organization must be a 501(c)(3) public charity or be sponsored by a 501(c)(3) public charity. Other eligible organizations include government entities, schools or universities, and international charities or nonprofits.

For more information on ARDC and how to apply for an ARDC grant, go to <a href="https://www.ampr.org/applyError!">https://www.ampr.org/applyError!</a> Hyperlink reference not valid.

Dan Romanchik, KB6NU, is the author of the KB6NU amateur radio blog (KB6NU.Com), the "No Nonsense" amateur radio license study guides (https://KB6NU.Com/study-guides/), and often appears on the ICQPodcast (https://icqpodcast.com). He recently joined ARDC as their Content Manager. Among his responsibilities is spreading the word about all the cool things ARDC is doing for amateur radio.

#### **EDITORS:**

You can find an image of the ARRL Foundation logo at <a href="https://www.kb6nu.com/wp-content/uploads/2019/07/arrl-foundation-425x174.png">https://www.kb6nu.com/wp-content/uploads/2019/07/arrl-foundation-425x174.png</a> Error! Hyperlink reference not valid.

An image of the ARDC logo is at https://www.ampr.org/wp-content/uploads/square-512.png

#### **Double Fox Hunt**

- On Saturday, Oct. 2, several PPRAA fox hunters used their radio direction-finding skills to track down two fox transmitters nestled in the foothills of northwest Colorado Springs. Kyle, KD0TRD, was the fox, and picked two locations with great views of the city. The weather was warm and sunny, and made this a great fall outdoor activity. Thanks to all participants for making this a fun event!

Subject: [V7ARC] 2M Cubic Antenna

**Date:** Oct 8, 2022 8:24 PM Good Evening, everyone.

As recommended by Aaron, KCØLGX....

Check out Fuzz the Pi Guy on YouTube. He's got lots of antenna videos.

Doug



Congratulations to Derek, KOATV (right), for being the first fox hunter to locate both transmitters. He
picked an SDRPlay receiver as his first-place prize, and here he receives the PPRAA fox hunt trophy
from the previous champion fox hunter, Derek, NODCW (left).





Isotron 40/20

#### www.isotronantennas.com

#### **Noise On The HF Bands**

Noise is always a challenge on HF. However, there are things to do that can help.

Antennas are a passive device. If the noise signal is there, it will send it down the line to your radio. Where can you start?

Try to identify the noise. Is it a static, buzz, pulsing or other? Your radio can give you a hint by the affect the Noise Blanker has on the noise. Noise Blanker's are mainly for atmospheric and power line static. It consists of many harmonics at random which the Noise Blanker is designed to reduce. Turning the Blanker off and on will confirm this.

There are other sources of noise that your Noise Blanker was not designed to address. Many times a switching power supply, wall wart, dimmer switch, LED bulb and more can generate noise. This can be induced into the feed line also. This type of noise will have different characteristics that the Noise Blanker will not affect. There are many devices that we use that can make lots of noise. Try isolating the devices to see if any are the culprit.

If you have ground wires to the radio and other attached equipment, temporarily disconnect them. Observe the noise level ungrounded. Leave it this way while looking for the noise.

Where the antenna connects to the radio, slide the barrel back so only the center conductor is connected. Observe if the noise increases, it should. If not, the source of the noise may be close by. Can you tilt the antenna so it is close to the ground? Signal strength will decrease, but if the noise stays the same or worse, then you can get an idea that the noise is generated close by. This might be more affective during the time when the band is closed. If it is possible, the location of the antenna may need to be changed.

Another source is the utility service. They may be using electronic devices for their monitoring that is causing noise or signals on the HF band. If you can identify the offending source, hopefully your company will be cooperative.

Various antennas may receive noise more than others. This can be due to the polarization of signal it favors. However, if the noise source is generated by man made equipment you will need to address this source.

For actual atmospheric static there are some very affective ferrite bead and filter kits that can be attached to the coax. You can find these by doing a search.

Keep in mind that the coax is seldom the problem. Noise can enter the coax by disrupting the balance of the cable. Coax keeps your RF signal from emitting by maintaining a balance or cancellation of 180 degrees between the center conductor and the shield. The nomenclature "shield" is really a misnomer. It does not shield the RF, it only cancels it. The surrounding braid allows the cable to come close to other surfaces without becoming unbalanced.

Keep in mind any antenna will receive a generated signal that is emitting hash, pulses, power line or atmospheric noise. It is still a passive device. Hopefully an organized search for your noise issue will have results.

73, Ralph WD0EJA

#### **BILAL COMPANY**

137 MANCHESTER DR. FLORISSANT, CO. 80816 U.S.A PH/FX: 719/687-0650 wd0eja@isotronantennas.com

OUR EMAIL LIST IS ACQUIRED BY PERSONS WHO HAVE CONTACTED US IN THE PAST.

IF YOU DESIRE NOT TO BE CONTACTED PLEASE EMAIL YOUR REQUEST.

http://wd0eja@isotronantennas.com

#### From ECHOLINK website:

What can I do with EchoLink?

EchoLink allows licensed Amateur Radio stations to connect to one another over the Internet. You can use EchoLink to connect your station (or your computer) over the Internet to other amateurs using the same software, and carry on a voice QSO. This greatly enhances the range and utility of mobile and portable VHF/UHF-FM stations, and also allows computer-equipped hams to access distant repeaters directly.

You can access EchoLink either with a radio or a computer. If you are in range of an FM repeater or simplex station equipped with EchoLink, you can use DTMF commands from your radio to access the EchoLink network. If you are a licensed amateur with an Internet-connected PC, you can access EchoLink stations directly from your PC. How do I get started using it?

First, download the software from this Web site. Then, install the software on your PC, be sure you have a good Internet connection, and start it up to register your copy of the software. The final step is to provide proof of license so your callsign can be added to the system; see Validation for details. Then, you're ready to go.

Is EchoLink available for any platform other than Windows? EchoLink is designed specifically to run under Microsoft Windows. Currently, there are no plans to offer versions of EchoLink for other platforms (except as noted below).

Is EchoLink available for smartphones and tables, such as an iPhone or an Android phone? Yes! An edition of EchoLink for the Apple iPhone and iPad is available, free of charge, at the App Store. For Android devices, please install EchoLink from Google Play.

73 KF0OTE







## \$35 Application Fee

The majority of the FCC's revised Part 97 rules (adopted in December 2020) establishing new application fees become effective on April 19The FCC announced on March 19 that the amateur radio application fees, including those associated with Form 605 filings, would not become effective

until the "requisite notice has been provided to Congress, the FCC's information technology systems and internal procedures have been updated, and the Commission publishes notice(s) in the Federal Register announcing the effective date of such rules."

The \$35 fee, when it becomes effective, would apply to new, modification (upgrade and sequential call sign change), renewal, and vanity call sign applications, as well as applications for a special temporary authority (STA) or a rule waiver. All fees will be per application. Administrative updates, such as a change of mailing, email address, or name, are exempt.

It is expected that such fees will not become effective before summer 2021. The FCC has stated that amateurs will have advance warning of the actual effective date, because it will publish such date in the *Federal Register*.

ARRL Volunteer Examiner Coordinator (VEC) Manager Maria Somma, AB1FM, said VECs and Volunteer Examiner (VE) teams will not have to collect the \$35 fee at exam sessions. Once the FCC application fee takes effect, new and upgrade applicants will pay the \$15 exam session fee to the VE team as usual, and pay the \$35 application fee directly to the FCC via the Fee Filer System or License Manager System. Somma said this information was provided in a VE Newsletter distributed this past week. "Further news and instructions will follow when we have them," she said

#### **PPRAA 2 Meter Net Script**

Version date: 2021-10-17

#### At 1955 hours (7:55 pm), announce:

The Pikes Peak Radio Amateur Association 2 meter net will start in five minutes, at twenty hundred hours. This is **[your call sign]**.

#### Begin the net at 2000 hours (8:00 pm):

Calling all radio amateurs. This is the Pikes Peak Radio Amateur Association Thursday evening 2 meter net. Tonight's net control station is **[your call sign]** and my name is **[your first name]**.

The PPRAA 2 meter net meets each Thursday evening at 20:00 hours [20 hundred hours] local time on the CMRG repeater, 147.345 MHz, positive offset, CTCSS tone of 107.2 Hz. In case of repeater problems or failure, the net will move to the 146.970 PPFMA repeater using CTCSS tone of 100 Hz, negative offset.

All amateurs are warmly invited to check-in and participate in this net. This is a directed net, so please go through Net Control to contact another station.

The purpose of this net is to announce PPRAA club business, upcoming events and activities, to discuss technical topics, to disseminate general information of interest to the amateur radio community and to practice formal net procedures. Please listen closely and follow the net control station's instructions.

When checking into the net, please give your call sign, your name, your location and if you have traffic for the net. Please speak slowly and clearly, Use correct ITU phonetics. It helps to repeat your call sign at the end of your check-in. Please be patient as net check-ins usually have a few doubles.

#### Take check-ins:

PPRAA Club Officers and Board Members please check-in now. [Acknowledge all check-ins.]

Portable stations and mobiles please check-in now. [Acknowledge all check-ins.]

Now, stations with suffixes starting with Alpha through Foxtrot. [Acknowledge all check-ins.]

Stations with suffixes starting with Golf through Lima. [Acknowledge all check-ins.]

Stations with suffixes starting with Mike through Romeo. [Acknowledge all check-ins.]

Stations with suffixes starting with Sierra through Uniform. [Acknowledge all check-ins.]

Stations with suffixes starting with Victor through Zulu. [Acknowledge all check-ins.]

Now all stations, with suffixes starting with Alpha through Zulu. [Acknowledge all check-ins.]

This is the PPRAA Thursday evening two-meter net, with **[your call sign]** as net control. Now we'll go to stations with traffic. **[Call on stations with traffic and lead discussion.]** 

Are there any additional stations wishing to check in? Please call now. [Acknowledge all check-ins.]

#### Round-robin discussion:

This part of the net is for round-robin discussion. We will take comments from each station in turn, and we'd like to hear: have you been doing anything on the air, or working on any ham projects? Or perhaps you've heard some amateur radio news, or watched a YouTube video, you'd like to share with the net? Tell us what's new in your ham shack. *[Call all checked-in stations in turn.]* 

[At least once every ten minutes:] This is the PPRAA Thursday evening two-meter net, with [your call sign] as net control.

Does anyone have any questions, comments, or requests for the net? Please call now. [Direct discussion.]

#### Wrap-up:

Last call for late check-ins, please call now. [Acknowledge all check-ins.]

You are invited to attend the PPRAA club meetings on the second Wednesday of each month. Social hour begins at 1800 (6:00 pm); the meeting begins at 1900 (7:00) pm. You may attend online on a Zoom meeting, and the online invite is emailed out to all members, or you may now attend in person, at Billy's Old World Pizza, 308 South 8<sup>th</sup> Street in Colorado Springs. That's on the southwest corner of US-24 and 8<sup>th</sup> Street, and we look forward to seeing you there.

In addition, the PPRAA has an Amateur Radio Operator's breakfast meeting on the first Saturday of each month, at a location posted on the PPRAA.org website.

PPRAA VE exams are held on the second Saturday of each month. Location is the Pikes Peak Regional Office of Emergency Management building located at 3755 Mark Dabling Blvd. Testing is at 1000 hours and the tests are currently free to take.

Our net control operator for next week will be [call sign of following week's net control].

The Pikes Peak Radio Amateur Association wishes to thank all the stations that joined us this evening, and the CMRG for the use of their 147.345 and 448.100 repeaters. I hope to hear you all next Thursday evening at 2000 hours (8:00 pm) for our next PPRAA two-meter net.

This is **[your call sign]** closing the net at **[time]** with a total of **[number]** check-ins. We are now returning the repeater to regular amateur use. 73 everyone! **[Your call sign]**, clear.



Figure: Steve/WGØAT operates HF phone from a SOTA summit in Colorado.

## **PIKES PEAK RADIO AMATEUR**

# ASSOCIATION AFØS



Radio	Confir	ming QSO		,UTC
Mode	Frequency	MHz Yo	ur sigs	
Transceiver:		Antenna:		
Operator:			Grid:	DM78tt
	ss: PO Box 16521, C		O 80935	
Station Location	on: Ellicott CO	DSE OS	YMT IS	

Email: station@ppraa.org

## **Major Events**

**PPRAA Awards Program** 

I have been the Awards/Recognition committee chair for almost 20 years. Awards have been issued when applied for. I just reviewed my logs and found I qualified for the VUCC award with 116 grid squares worked on 6 meters. If folks will let me know what they have qualified for and fill out an excel log data sheet I will print out a very nice certificate.

Certificates can be printed for regular achievements or a goal you set for yourself.

Mike WV7T Wv7t@aol.com

# I am cutting back on my ham radio activities as other matters have arisen I must concentrate on.

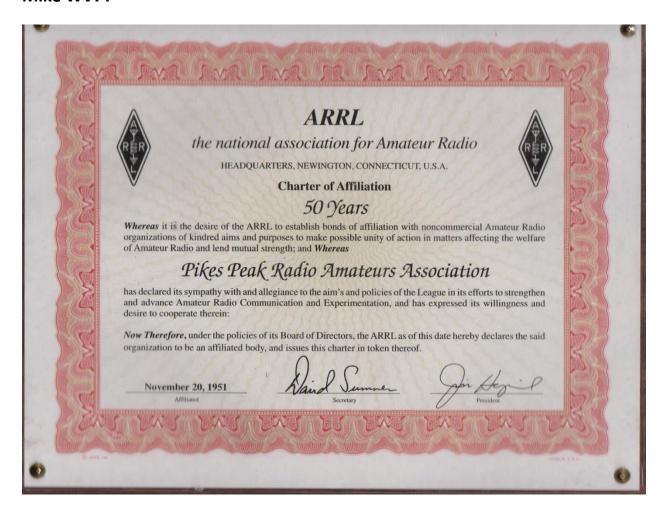
## These I will be available to provide:

Technician and General class license <u>tutoring</u>
Hands on skills
Ham equipment and accessories

#### **Club** asset manager

Award-Recognition program chairperson (We do have an awards program in PPRAA) Lots of advice


I can be contacted at 719-229-8610 or wv7t@aol.com Mike WV7T



This was 2001 when PPRAA was 50 year ARRL affiliation.

This year 2021 is 70 year PPRAA affiliation.

Nice job folks.



July 25, 2001

JOEL M. HARRISON RODNEY J. STAFFORD JAMES E. MCCOBE DAVID SUMNER

Pikes Peak Radio Amateur Assoc 1420 North Gate Rd Colorado Springs CO 80921-3025

Dear Sidney W 7/28/01

BARRY J. SHELLEY USIL

Congratulations on 50 years of affiliation with the ARRL! We have prepared a special certificate to commemorate this achievement. The certificate will be mailed to you directly, or sent to your Division Director. If a certificate is not enclosed with this letter, your Division Director, or another League Official, will present it to your club. The League Official selected for presenting the certificate to your club will contact your Club President or ARRL Liaison to make arrangements.

The League's affiliated clubs have been the backbone of organized Amateur Radio for more than 80 years. Amateur Radio classes, TVI committees, equipment exchange and camaraderie are just a few benefits offered to club members. just a few benefits offered to club members. Your club, the League, and Amateur Radio as a whole have grown during our long association. Who knows what's in the future? We do know, however, that clubs like yours will continue to meet and shape the challenges and opportunities the Amateur Radio Service encounters daily.

We hope the next 50 years of affiliation will be as enjoyable and beneficial as the first 50!

Margu Bourgoin, KB1D(0 Margie Bourgoin, KB1DCO

Club & Educational Correspondent

AMERICAN RADIO RELAY LEAGUE

ADMINISTRATIVE HEADQUARTERS • 225 MAIN STREET • NEWINGTON, CONNECTICUT, USA 06111-1494

2021 is the 70<sup>th</sup> year of PPRAA ARRL affiliation. That is a long time!

## You shop. Amazon gives.

I'm somewhat dismayed that there are only 18 households contributing via their King Soopers accounts. Seems that many people had obtained the KS gift cards several years back, before they changed it to simply being a selection on their account.

Perhaps we should try to make it clearer just how it's done.

- 1) Go to kingsoopers.com.
- 2) Log in to your account.
- 3) Scroll down to, and select Community Rewards.
- 4) Search for and Add 'Pikes Peak Radio Amateur Association Inc.' (Organization Number MK867) as your target.

That's all it takes.

It shows (me) that I contributed \$18.85 last quarter. So, I guess mine made up slightly more than 10% of the total.

(Of course, maybe some PPRAA members could be directing contributions to another organization.)

Dennis

### Amateur Radio Emergency Links Info

Amateur Radio and Emergency Communications
https://alertfind.com/amateur-radio-and-emergency-communications/

Disaster Preparedness on a Budget https://couponfollow.com/research/disaster-preparedness-on-a-budget

#### From the annals of PPRAA history

#### November 1983:

Darla WBØDUV, ARRL ACC, came down from Denver to congratulate the club on its Special Service Club status effective September 28, 1983, and its status as the first Colorado club carrying that status. The club will spend \$15 for a hot stamp badge to be made with the club logo, and personal badges can be made for 70 cents plus 10 cents per letter. Mark WB9NFE of the National Guard is looking for ham help in their RTTY section. A motion was passed to have the club look into meeting at the Nazarene College. Elections were held, and Joe N9ENM is our new president. The board recommended a calling tree to notify club members of time-sensitive issues. The board is considering a "life" membership for club members, with a portion going towards a scholarship fund. The Chapel Hills Mall demonstration will be held on November 11 and 12. A liability insurance policy is required, and the club will purchase a \$1,000,000 policy. The November program will be on the Red Cross.

#### **Parker Radio Association**

PPRAA Team,

Be sure to join us for our weekly nets Monday and Tuesday evenings!

First, Monday, at 8:30pm, on D-Star XRF223B, the PRA holds its D-Star net. There is plenty of conversations from everything digital to the latest projects and devices... from DStar / DMR / Fusion / Brandmeister / Hotspots, and even CW. This can be accessed via your local hotspot. Also, many have linked via the WOCDS 2M repeater as well. Considering our KOPRA repeater is being relocated, using the WOCDS 2M side would be best (please follow common/courteous practice when linking).

Second, at 8:00pm on Tuesday, is the PRA weekly analog net on the W0CFI 448.675 – (100Hz) repeater. This is a great way to catch up on the happenings of the PRA and is a great environment to ask any question related to the hobby or to give yourself some bragging rights on a recent license, upgrade, or new piece of equipment.

We'll see you on the air!

73, KØPRA Your Friends at the Parker Radio Association <a href="https://www.facebook.com/parkerradioassociation">www.facebook.com/parkerradioassociation</a> parkerradio.org <a href="mailto:@ParkerCORadio">@ParkerCORadio</a>

## **ARRL Outgoing QSL Bureaus**

www.arrl.org/outgoing-qsl-service

ARRL affiliated-club stations may use the service when submitting club QSLs for its members in bulk ("pooling" their members cards together in one package) by indicating the club name inside the package. Club secretaries should check club affiliation on the ARRL web site to ensure that their affiliation is current. In a "pooled" package, each club member using this service <u>must also be an ARRL member</u>. Cards should be sorted "en masse" by prefix and a proof of membership should be enclosed for each ARRL member. QSLs for unaffiliated club calls may also be sent via the outgoing bureau to foreign destinations if the trustee of the club call is a member in good standing. The trustee's proof of membership must be included with the club call-QSLs.



Here are the statistics from our March 12, 2022 VE session.

Our next session will be on Saturday April 09, 2022.

March 12, 2022 PPRAA VE Session - 10 Applicants:

6 New Technician2 Upgrade to Extra1 New Extra1 Unsuccessful

--73

Dennis Major, NOABC
Laurel ARC VEC, Regional Coordinator #10 / Ø
(CO, IA, KS, MN, MO, ND, NE, SD)
Pikes Peak Radio Amateur Association VE Team Leader

## **PPRAA VE EXAMS**

(MONTHLY)

PPRAA VE session has relocated and will be held at 10:00 am on the second Saturday of the month at Pikes Peak Regional Office of Emergency Management

3755 Mark Dabling Blvd, Colorado Springs, CO 80907, USA

Organizer: ve@ppraa.org

**TESTING IS FREE.** Applicants will need the following items at the session:

- 1. A valid PHOTO ID, driver's license preferred (if you do not have a valid photo ID, please call for alternative identification requirements).
- 2. Your FRN NUMBER (Please obtain in advance of the session).
- 3. A copy of your amateur radio license (if any).
- 4. The ORIGINAL of any relevant CSCEs you have AND a PHOTOCOPY for the VE Team to keep.

PPRAA VE Team policy, as with many VE Teams, is to not allow same day retests on failed exams. Anyone passing their Technician Class examination at a PPRAA test session will receive a free year's membership to the Pikes Peak Radio Amateur Association.

Jim Bishop kd0kgl@hotmail.com, 719 332-5283, 000PPRAA VE Contact



## MARC VE EXAMS

(January, March, May, July, September, November)

The Mountain Amateur Radio Club (MARC) VE Team conducts VE exam sessions in Woodland Park every odd month at 10 am on the first Saturday in the Community Meeting Room of the Woodland Park Library, 218 East Midland Avenue. The MARC VE Team is affiliated with the ARRL/VEC and examinations for all classes of license will be offered.

Full information, including driving directions to the Woodland Park Library, is available under "VE Sessions" on the MARC website at


http://www.nx0g.org/ve.html or contact Wes Wilson (KØHBZ) at k0hbz@arrl.net or call (719) 687-8758.

If attending, please BE SURE to bring the following items to the session:

A valid PHOTO ID, driver's license preferred (if you do not have a valid photo ID, please call for alternative identification requirements).

- 1. Your FRN NUMBER (now required this includes children Please obtain in advance of the session).
- 2. Your ORIGINAL amateur radio license (if any) AND a PHOTOCOPY for the VE Team to keep.
- 3. The ORIGINAL of any relevant CSCEs you have AND a PHOTOCOPY for the VE Team to keep.
- 4. Cash, Check or Money Order for \$15 (standard ARRL VE Fee). Checks and money orders should be made out to MARC and covers all the different exams you wish to take at the VE session.

MARC VE Team policy, as with many VE Teams, is to not allow same day retests on failed exams. For already licensed hams, MARC members should be monitoring the MARC repeater system 146.820- or 448.650- (both 107.2 Hz) if you need help with talk-in. 73 Dean Buckhouse



#### The Successful Ham Radio Operator's Handbook

This new book is aimed at new or returning hams to help them understand the practical aspects of the hobby, how to use their radios, build antennas and baluns, and get on the air successfully. In it you will find explanations of how the various parts of your ham radio - the transmitter and receiver — work, plus how these are being implemented using software defined radio technology. Operating techniques for VHF/UHF repeaters, HF radio DXing techniques, and the new digital modes are covered. Radio propagation, antennas, transmission lines, SWR and the mysteries of baluns are explained. Building your HF station, choosing a radio, connecting your radio to a computer, and mobile and portable operation are extensively covered.

Both the pdf and spiral-bound printed versions are available from Lulu.com, and the print copy is also sold by DX Engineering. You can find them via the links below:

http://www.ke7x.com/successful/ordering-the-successful-ham-radio-operator-s-handbook

Here is a link that describes the book in more detail:

#### http://www.ke7x.com/successful

Follow us on <a href="https://www.facebook.com/KE7XBOOKS">www.facebook.com/KE7XBOOKS</a> to keep up-to-date on book news and to be notified of book discounts at www.lulu.com.

This book has 267 pages, 211 figures and diagrams, and 53 tables of data to make understanding the sometimes complicated ham radio operations much easier. The book follows KE7X's philosophy of presenting material in several forms to accommodate people with different learning styles -- reading, visualizing, hands-on -- with the many figures and text explanations and there are hands-on exercises throughout the book that can help you learn

more about your particular radio.

Follow us on <a href="https://www.facebook.com/KE7XBOOKS">www.facebook.com/KE7XBOOKS</a> to keep up-to-date on book news and to be notified of book discounts at www.lulu.com.

One instructor for new and advanced ham classes has said, "This book is exactly what is needed. I've seen some other books targeting the new hams that are less than satisfying both technically and in content but this one is right on the mark and covers so much information that I so often get asked about, during and after teaching classes."

#### Here are more details on the content:

- With nearly 110 years of ham radio experience between them, the authors are still
  excited about the challenges this wonderful hobby offers. The Successful Ham Radio
  Operator's Handbook will guide you when exploring some of these.
- Its goal is to help new operators and returning old-timers learn about the breadth of exciting ham radio activities and challenges available today.
- It answers the question "Why is ham radio relevant in the Internet age?"
- It covers a wide range of topics, helping the reader to understand the excitement of different facets of ham radio and to choose a challenging and exciting activity to pursue.
- It helps the reader better understand how the radio works. Many hams only use a small fraction of the features of their radio. For example, if you understand how a noise blanker or a roofing filter or the AGC works, you will be able to more easily use these, and other, features of your radio to your benefit.
- It provides exercises designed to apply the knowledge to cement your understanding of how your radio works without being radio-specific. It is good for all makes and models.
- It helps the reader get enough background to understand much of the jargon hams who
  pursue special activities, such as the various digital modes, VHF contesting and moon
  bounce. It quickly takes the novitiate reader to higher level of understanding and
  provides URLs and websites that help the reader go deeper into new interests.
- Antennas remain a key area where all hams can still successfully experiment and create
  a key part of their station. This book provides information to help new hams get started
  cutting their own verticals and dipoles. It explains why some popular multiband
  antennas may have compromises that impact performance.
- It gives practical guidelines about choosing transmission lines and building and using baluns and chokes.
- Digital modes such as RTTY, PSK and the new WSTJ modes are explained. The computer-to-radio connections needed for these modes are discussed and illustrated.
- Many hams are motivated by public service and emergency preparedness. This book describes typical local emergency organizations and national networks.
- Hams who like to operate while traveling will find practical information on reciprocal international agreements and how to get permission to operate legally.

#### **Online Practice Test Sites**



#### Study for your Amateur Radio License exam:

Technician (2018-2022)
General (2019-2023)
Amateur Extra (2019-2020)
Other...

#### **HamExam.org Amateur Radio Practice Exams**

Log in using Error! Hyperlink reference not valid. or click <u>register</u> to create an account. If this is your first visit to the site, please read my brief <u>introduction</u>.

QRZ.COM <a href="https://www.qrz.com/hamtest/">https://www.qrz.com/hamtest/</a>

Eham https://www.eham.net/exams/

AA9PW.COM

## Membership Application Pikes Peak Radio Amateur Association, Inc. P.O. Box 16521, Colorado Springs, Colorado 80935

Date [_] New Members	hip [_] Renew	<i>ı</i> al	
Name		_Nickname	
Email address		Address	
Telephone			
City	State	Zip	
Call Sign License Class	i		
Are you an ARRL Member? " Yes " No			
Additional family members residing at sar	me address		
Name	Call	Class	ARRL: "Y "N
Name	Call	Class	ARRL: "Y "N
Name	Call	Class	ARRL: "Y "N "
" Full Membership \$15/yr	" Family	Membership \$1	8/yr
" Full Membership - over age 65 \$10	/yr "Family	Membership - a	ll over 65 \$12/yr
" Free - VE Signature required			

Mail to: PO Box 16521, Colorado Springs, CO 80935, with check or money order or Scan and email to treasurer@ppraa.org, and pay with Paypal on www.ppraa.org or Deliver to PPRAA Treasurer in person