

VOLUME 73 ISSUE 1 Jan. 2022

PPRAA Club Officers

President Steiner, LD WØXLD

Vice President Brown, Derek KØATV +

Secretary Mitchell, Anthony KEØLQK +

Treasurer Dick Kohlhaas, W5UDM+ Ø-Beat Editor Jerre Redding, WAØBCM Webmaster Douglas Nielsen, N7LEM

Past President Don Dubon, N6JRL

Board John Bloodgood, KD0SFY *

Board Damon, Kyle KDØTRD

Board Molter, Dave ADØQD

Board Shaiffer, George KEØQCC

Board Jim Bishop, KD0KQL

Board Mikr Walter KEØTWK *
Board Daniel Burtis, KEØWJL *
Board Walker, Craig KEØRGP *

All officers can be contacted at: <u>boardmembers@ppraa.org</u>

^{*} In final year of 2-year term

⁺One year officer position

Monthly Ham Breakfast

Omelets Etc, 1337 Interquest Pkwy Saturday, 5 February 2022 8 – 9:30 AM



PPRAA Board Meeting (Feb. 7) may be virtual

- There will be an online meeting via Zoom.

PPRAA General Membership meeting (Feb. 9) will be at King Buffet located at 801 N Academy

– There will be both an online meeting via Zoom and in the restaurant. The business meeting starts at 7 PM, but get your dinner and beverage of choice and check in any time after 6 PM for a social hour. Club members check your email for info or email Officers to receive the Zoom information.

Postponed to 2025: 2020 ARRL Rocky Mountain Division Convention – Hamcon Colorado 2020

More info here.

The Swapfest

- Sunday February 20, 2022 (0900-1300)
- Adams County Fairgrounds
- Brighton, Colorado
- More info here.



Report written by: Anthony Mitchell, KEOLQK, Club Secretary December 2021 General Meeting Minutes December 8th, 2021

Location: Billy's Old World Pizza, 308 S 8th St #E, Colorado Springs, CO, 80905 and Zoom.

In Attendance: 22 In-Person (1 Visitor), 4 on Zoom, 26 Total

Start of Meeting: 7:00 PM by Derek Brown, KOATV, Vice President

Business:

- Pledge of Allegiance
- Mini Drawings from Don, N6JRL
- Silent Keys
- New Members/Licenses/Upgrades
- Secretary Report (Anthony, KEOLQK) Recognition of Volunteers
 - **♦** Mike, WV7T
 - ◆ Derek, KOATV
 - ♦ Joe, KEOTPW
 - → Jim, KD0KQL
 - ♦ Don, N6JRL
 - **♦** Todd, KD4YHY
 - ♦ Daniel, KE0WJL
 - ★ Kyle, KD0TRD
 - → Michael, KE0TWK
 - → John, KD0SFY
 - → Others: KD0TKR, K4ARM, NM0V, KD0SPQ, KN0MAP, KN0EOD, KF0ENQ
 - Weekly Net Participation Summary for October (Info from Joe, KEOTPW)
 - → November 4th 17 Participants, KOATV as Net Control
 - ♦ November 11th 14 Participants, KF0FOE as Net Control
 - ♦ November 18th 19 Participants, KD0KQL as Net Control
 - → November 25th Thanksgiving Membership Statistics
 - → 245 Members, 238 Licensed, 238 Voting Members,

136 ARRL Members

- Treasurer Report (Dick, W5UDM) Income \$2705.38 (dues), \$0.57 from interest, Expenses \$100, Scholarship Fund ~\$1000, Unrestricted Equity \$15,000. ○ \$2000 sent to ARRL for scholarship program
- VE Report (AJOCSW) 11 Applicants 6 New Technicians 1 New General 1 Upgrade to General ○ 2 Upgrades to Extra ○ 1 No Pass/Try Again
- Webmaster Report (Doug, N7LEM) Zero Beat posted on website soon.
- PPARES Report (John, KD0SFY) Salvation Army Support
 - → Thanksgiving, 8 Operators → Christmas Meal
 - ppares.net to sign up.
- Megafest (KD0NQM)

 Applied to rent space (Lewis-Palmer HS)

 Derek, K0ATV, Received
- Second Mini Drawing from Don, N6JRL
- Club Station Report (Don, N6JRL) \circ Lease Approved \circ Electricity/bathroom facilities needed and setup. \circ Steps to move storage shed.
 - Antennas need setup at new location. Concrete from towers needs removal from fire station. Jim, KD0KQL
 - ★ Cowboy/Old West theme to trailer to help property look better.
 - ★ Antenna disassembly, move, and reassemble. Solar panels and generator available. More batteries may be needed.
 - \$650 dollars, jack-up shed, move, and setup on new property. Vote needed for \$2000 dollars total. Funds for Don for moving trailer (\$100). Concrete removal for other funds (may not use all funds).
 - ♦ Vote, \$2000 dollars, shed move and incidentals. Approved.
- Volunteers o Crew to cleanup around fire department. Tower material, coax, grills, etc.
- Presentation by Bill Miller, KCOFHN

 DSES (Deep Space Exploration Society)
 - → Paul Plishner Radio Astronomy and Space Sciences Center.
- 60 Foot Dish Space Telescope
- Various topics discussed (history, moon bounce, antenna, capabilities, discoveries)
- Raffle conducted as intermission in the middle of the presentation.
- Final raffle at very end of presentation.
- Closing comments.
- Meeting Adjourn @ 8:45 PM

January article not received so republishinng last months.

42nd YEAR ANNIVERSARY - JANUARY 2022



Isotron 80

Get ready for the fall/winter season. The bands have opened well.

www.isotronantennas.com

The Best Way To Operate HF

Easy installation
Excellent performance
Durable construction
CC&R Friendly (XYL also)

Please forward this article to those you feel would be interested.

Audio Quality on SSB

Single Side Band voice communication has been a benefit to the HF spectrum. It uses less band width than AM. Therefore more stations can use the band. At least that is what it should do.

The Single Sideband transmitters are designed with a relatively narrow band width. The pass band filters on the radios are anywhere from 3 KHz to 1.8 KHz. Where as the AM modulation is around 6 KHz.

This means that the SSB filter only allows a portion of what we can hear. In an auditorium the speech quality is restricted to about 300 to 3,000 Hz. With a Digital Signal Processor they notch out the frequencies that tend to cause feed back. This allows for more audio power to be delivered. When music is played the DSP is normally bypassed.

SSB utilizes audio best between 300 and 3,000 Hz. However, due to other noises on the band some choose to set the low end at 500 Hz. This allows the human voice to penetrate better. Once you are set up for your voice characteristics you will be understood better even at a low a signal strength.

A second important factor is keeping the audio distortion out. Most transceivers are designed to maintain this. However, if you use an amplified microphone or a missmatched one, you can have a distorted audio out of the transceiver.

Where distortion becomes a more common problem is when an amplifier is used. Over driving the amp will not only cause excessive bandwidth and interference, but the audio can experience distortion. Possibly not a lot, but not the quality that it should be.

Much of the digital audio communications are very distorted. Many are used to hearing this poor audio. However, it is to no ones advantage to have this poor audio on the HF bands.

Scrutinize your audio by having several others listen to it and check the band width. Get your audio clean and clear. You will enjoy the hobby much better.

73, Ralph WD0EJA

Dec 2021

Bilal Company

137 Manchester Dr. Florissant, Co. 80816 U.S.A PH/FX: 719/687-0650 wd0eja@isotronantennas.com

KB6NU's Column for November 2021A Wikipedia for Ham Radio?

By Dan Romanchik, KB6NU

I and co-author David Sawicki, WA3DS, have just published the *Ham Radio Reference*. The book took quite a while to write because there's quite a bit of information in it. Not only does it contain an extensive glossary of amateur radio terms, there are chapters on:

- CW abbreviations and Q signals.
- Amateur radio bands and frequency allocations.
- Call district, U.S. section, ITU region, and CQ region maps.
- Part 97 rules.
- DX Code of Conduct.
- Traffic handling.

The technical reference section includes information on:

- Units of measurement.
- Scientific notation
- Ohm's Law, power, and decibels.
- Frequency, wavelength, and antenna lengths.
- Resistor color code.
- Schematic symbols.
- Wire and coaxial cable data.
- Data communications interfaces.

The book is available in both <u>PDF</u> (https://www.kb6nu.com/product/ham-radio-reference/) and <u>Kindle</u> (https://www.amazon.com/Ham-Radio-Reference-David-Sawicki-ebook/dp/B09MC7WFWV/) versions.

Publishing this book got me thinking about another idea, though. After I sent copies to my colleagues at <u>Amateur Radio Digital Communications</u> (https://www.ampr.org), Rosy, KJ7RYV, our executive director, emailed me:

"Dan, this is great! Thank you.

I wonder...what if we made a page on our website that was just a set of links to references like this. It could be helpful, especially for beginners. What do you think?"

At ARDC, we had just created a list of other amateur radio resources for internal use, and I had a similar thought about putting that list online. The list reminded me of the AC6V website (http://ac6v.com/), which included all kinds of good stuff for radio amateurs. Unfortunately, as is noted on the website, "AC6V.com is an archive of Rod/AC6V's webpages, and is no longer being updated."

Rod, AC6V, passed in 2008 and many of the links on AC6V.Com are now dead, and much of the information is outdated. And, there are a lot of new resources—like our new book—that are missing. Since there aren't any other encyclopedic resources for ham radio—at least none that I know of—I am proposing that we form a group to develop a "Wikipedia for ham radio." It would be a lot of work, but if we could recruit a community of editors, then it might be doable. In addition, a group effort would be a lot more dynamic and sustainable than a one-person effort.

So, I'm throwing this out there. Do you think it's worth creating an up-to-date AC6V.Com? Should it be a wiki or perhaps some other kind of website? Would you be willing to help? If so, send me an email (cwgeek@kb6nu.com). If there's enough support for this idea, perhaps we could get the ball rolling after the first of the year.

Dan Romanchik, KB6NU, is the author of the KB6NU amateur radio blog (KB6NU.Com), the "No Nonsense" amateur radio license study guides (https://KB6NU.Com/study-guides/), and often appears on the ICQPodcast (https://icqpodcast.com). When he's not thinking up crazy ideas like a Wikipedia for ham radio, he operates CW on the HF bands and plays around with software-defined radio.

AARRL Clean Signal Initiative on the horizon

By Dan Romanchik, KB6NU

In recent message to his Northwest Division membership, Mike Ritz, W7VO, described a new program that he's gotten the ARRL to take on—the Clean Signal Initiative. He writes:

"After a few months gathering support from the amateur community for the project, the ARRL Clean Signal Initiative (CSI) is finally getting off the ground. The Board's Programs and Services Committee approved the concept several months ago, and since then I have been canvassing some of the best known RF engineers in amateur radio to get their support and input. As a result, the team will be conducting our first Zoom call next week to lay out the next steps for the project. All I can say at this time is that there are some amateur radio "heavy hitters" behind this, and I believe will be a game changer for the ARRL.

For those that may be unaware of this project, here is a synopsis (or at least my vision):

- 1. The CSI gets the ARRL formally in the "technical standards" business. (Other technical organizations already do it: IEEE, UL, ASTM, and SAE, and others.) The ARRL currently tests new products to informal standards, with no real hard benchmarks for manufacturers to meet, other than the minimal standards outlined in FCC Part 97.307.
- 2. Creates and incorporates documented "best practice" standards and testing methodologies to ensure commercial amateur radio transmitters and amplifiers meet not only minimum FCC requirements for signal cleanliness, but push the envelope.
- 3. These new standards can be "home grown", or passed through the IEEE, but I think it's important they be also branded as "ARRL Technical Standards."
- 4. Test new commercial transceivers and amplifiers against these standards.
- 5. Certify the transmitters and amplifiers that pass the standards: "CSI certified by the ARRL."
- 6. Work with manufacturers to ensure compliance of those that don't. (Market pressure will drive this.)
- 7. Market the program to the amateurs through QST.
- 8. Work with manufacturers and social media experts to create training materials to teach hams how to set up their equipment to ensure the cleanest transmitted signals. (This education part is key!)"

Rob Sherwood, NC0B, of Sherwood Engineering, who is most well-known for his <u>ranking of receiver</u> <u>performance</u> (http://www.sherweng.com/table.html), is part of this effort. You can see a video of a talk that he gave recently to the Sutton & Cheam Radio Society by going to https://youtu.be/IioApKRecrI.

Also on the committee is Ward Silver, NOAX.

Based on my knowledge of how IEEE standards committees work, I stressed that the initiative should make every effort to get as many stakeholders—including manufacturers and users—involved as possible. Involving so many people may be cumbersome at times, but standards require consensus for them to be effective, and the only way to do that is to get everyone involved. I'd suggest that if you feel that you have something to contribute that you contact Mike directly. His email address is w7vo@arrl.org.

Dan Romanchik, KB6NU, is the author of the KB6NU amateur radio blog (KB6NU.Com), the "No Nonsense" amateur radio license study guides (https://KB6NU.Com/study-guides/), and often appears on the ICQPodcast (https://icqpodcast.com). When he's not worry about how clean his signal is, he operates CW on the HF bands and teaches ham radio classes.

Apply for a grant from the ARRL or ARDC

By Dan Romanchik, KB6NU

In our division director's September missive to the membership yesterday was this nugget:

ARRL IS CURRENTLY OFFERING GRANTS to fund amateur radio projects. This program, sponsored by the ARRL Foundation, is specifically for organizations and aimed primarily for education, licensing and support of ham activities. A special focus is on youth-related plans. We are now entering the last phase of this year's grant cycle, so the opportunity exists for your club or organization to submit a grant request. You can find the full details on the grant page of the ARRL web pages, check: http://www.arrl.org/amateur-radio-grants.

The ARRL accepts grant requests three times a year:

- February 1 February 28
- June 1 June 30
- October 1 October 31

Since this is September 1, you have two months to get your request in. As I've written before, our club was awarded \$1,500 to help us put up a tower for a club station at the Ann Arbor Hands-On Museum. The money is available. Go get it!

Get money from ARDC, too!

You can also get a grant for amateur radio projects from Amateur Radio Digital Communications (ARDC), the outfit I'm currently working for. ARDC grants money for projects that fall into one of the following three categories:

- Support and growth of amateur radio,
- Education, and
- Technical innovation.

ARDC has, for example, awarded grants to:

- An amateur radio club in Wisconsin (https://www.ampr.org/grants-old/grant-chippewa-valley-arc-emergency-trailer-and-equipment/) for upgrading their repeater systems and building an emergency communications trailer that they will also use to promote amateur radio in their area.
- A California high school (https://www.ampr.org/grant-incorporaing-constructivism-and-the-maker-mentality-at-california-high-school/) whose computer science teacher will use the funds to purchase microcontrollers and transform his classroom into a maker space. With this equipment and facility, students will learn computer science by building their own projects.

• The M17 Project (https://www.ampr.org/grant-m17-open-protocol/), whose goal is to develop a new, open-source digital radio protocol by hams, for hams, and that is easy to understand and build on.

To be eligible for an ARDC grant, an organization must be a 501(c)(3) public charity or be sponsored by a 501(c)(3) public charity. Other eligible organizations include government entities, schools or universities, and international charities or nonprofits.

For more information on ARDC and how to apply for an ARDC grant, go to https://www.ampr.org/apply.

Dan Romanchik, KB6NU, is the author of the KB6NU amateur radio blog (KB6NU.Com), the "No Nonsense" amateur radio license study guides (https://KB6NU.Com/study-guides/), and often appears on the ICQPodcast (https://icqpodcast.com). He recently joined ARDC as their Content Manager. Among his responsibilities is spreading the word about all the cool things ARDC is doing for amateur radio.

EDITORS:

You can find an image of the ARRL Foundation logo at https://www.kb6nu.com/wp-content/uploads/2019/07/arrl-foundation-425x174.png.

An image of the ARDC logo is at https://www.ampr.org/wp-content/uploads/square-512.png

From ECHOLINK website:

What can I do with EchoLink?

EchoLink allows licensed Amateur Radio stations to connect to one another over the Internet. You can use EchoLink to connect your station (or your computer) over the Internet to other amateurs using the same software, and carry on a voice QSO. This greatly enhances the range and utility of mobile and portable VHF/UHF-FM stations, and also allows computer-equipped hams to access distant repeaters directly.

You can access EchoLink either with a radio or a computer. If you are in range of an FM repeater or simplex station equipped with EchoLink, you can use DTMF commands from your radio to access the EchoLink network. If you are a licensed amateur with an Internet-connected PC, you can access EchoLink stations directly from your PC. How do I get started using it?

First, download the software from this Web site. Then, install the software on your PC, be sure you have a good Internet connection, and start it up to register your copy of the software. The final step is to provide proof of license so your callsign can be added to the system; see Validation for details. Then, you're ready to go.

Is EchoLink available for any platform other than Windows? EchoLink is designed specifically to run under Microsoft Windows. Currently, there are no plans to offer versions of EchoLink for other platforms (except as noted below).

Is EchoLink available for smartphones and tables, such as an iPhone or an Android phone? Yes! An edition of EchoLink for the Apple iPhone and iPad is available, free of charge, at the App Store. For Android devices, please install EchoLink from Google Play.

73 KF0OTE

(Not Yet) Collecting \$35 Application Fee

The majority of the FCC's revised Part 97 rules (adopted in December 2020) establishing new application fees become effective on April 19, but the new amateur radio application fees will *not* become effective on April 19. The FCC announced on March 19 that the amateur radio application fees, including those associated with Form 605 filings, would not become effective

until the "requisite notice has been provided to Congress, the FCC's information technology systems and internal procedures have been updated, and the Commission publishes notice(s) in the Federal Register announcing the effective date of such rules."

The \$35 fee, when it becomes effective, would apply to new, modification (upgrade and sequential call sign change), renewal, and vanity call sign applications, as well as applications for a special temporary authority (STA) or a rule waiver. All fees will be per application. Administrative updates, such as a change of mailing, email address, or name, are exempt.



It is expected that such fees will not become effective before summer 2021. The FCC has stated that amateurs will have advance warning of the actual effective date, because it will publish such date in the *Federal Register*.

ARRL Volunteer Examiner Coordinator (VEC) Manager Maria Somma, AB1FM, said VECs and Volunteer Examiner (VE) teams will not have to collect the \$35 fee at exam sessions. Once the FCC application fee takes effect, new and upgrade applicants will pay the \$15 exam session fee to the VE team as usual, and pay the \$35 application fee directly to the FCC via the Fee Filer System or License Manager System. Somma said this information was provided in a VE Newsletter distributed this past week. "Further news and instructions will follow when we have them," she said

PPRAA 2 Meter Net Script

Version date: 2021-10-17

At 1955 hours (7:55 pm), announce:

The Pikes Peak Radio Amateur Association 2 meter net will start in five minutes, at twenty hundred hours. This is **[your call sign]**.

Begin the net at 2000 hours (8:00 pm):

Calling all radio amateurs. This is the Pikes Peak Radio Amateur Association Thursday evening 2 meter net. Tonight's net control station is **[your call sign]** and my name is **[your first name]**.

The PPRAA 2 meter net meets each Thursday evening at 20:00 hours [20 hundred hours] local time on the CMRG repeater, 147.345 MHz, positive offset, CTCSS tone of 107.2 Hz. In case of repeater problems or failure, the net will move to the 146.970 PPFMA repeater using CTCSS tone of 100 Hz, negative offset.

All amateurs are warmly invited to check-in and participate in this net. This is a directed net, so please go through Net Control to contact another station.

The purpose of this net is to announce PPRAA club business, upcoming events and activities, to discuss technical topics, to disseminate general information of interest to the amateur radio community and to practice formal net procedures. Please listen closely and follow the net control station's instructions.

When checking into the net, please give your call sign, your name, your location and if you have traffic for the net. Please speak slowly and clearly, Use correct ITU phonetics. It helps to repeat your call sign at the end of your check-in. Please be patient as net check-ins usually have a few doubles.

Take check-ins:

PPRAA Club Officers and Board Members please check-in now. [Acknowledge all check-ins.]

Portable stations and mobiles please check-in now. [Acknowledge all check-ins.]

Now, stations with suffixes starting with Alpha through Foxtrot. [Acknowledge all check-ins.]

Stations with suffixes starting with Golf through Lima. [Acknowledge all check-ins.]

Stations with suffixes starting with Mike through Romeo. [Acknowledge all check-ins.]

Stations with suffixes starting with Sierra through Uniform. [Acknowledge all check-ins.]

Stations with suffixes starting with Victor through Zulu. [Acknowledge all check-ins.]

Now all stations, with suffixes starting with Alpha through Zulu. [Acknowledge all check-ins.]

This is the PPRAA Thursday evening two-meter net, with **[your call sign]** as net control. Now we'll go to stations with traffic. **[Call on stations with traffic and lead discussion.]**

Are there any additional stations wishing to check in? Please call now. [Acknowledge all check-ins.]

Round-robin discussion:

This part of the net is for round-robin discussion. We will take comments from each station in turn, and we'd like to hear: have you been doing anything on the air, or working on any ham projects? Or perhaps you've heard some amateur radio news, or watched a YouTube video, you'd like to share with the net? Tell us what's new in your ham shack. *[Call all checked-in stations in turn.]*

[At least once every ten minutes:] This is the PPRAA Thursday evening two-meter net, with [your call sign] as net control.

Does anyone have any questions, comments, or requests for the net? Please call now. [Direct discussion.]

Wrap-up:

Last call for late check-ins, please call now. [Acknowledge all check-ins.]

You are invited to attend the PPRAA club meetings on the second Wednesday of each month. Social hour begins at 1800 (6:00 pm); the meeting begins at 1900 (7:00) pm. You may attend online on a Zoom meeting, and the online invite is emailed out to all members, or you may now attend in person, at Billy's Old World Pizza, 308 South 8th Street in Colorado Springs. That's on the southwest corner of US-24 and 8th Street, and we look forward to seeing you there.

In addition, the PPRAA has an Amateur Radio Operator's breakfast meeting on the first Saturday of each month, at a location posted on the PPRAA.org website.

PPRAA VE exams are held on the second Saturday of each month. Location is the Pikes Peak Regional Office of Emergency Management building located at 3755 Mark Dabling Blvd. Testing is at 1000 hours and the tests are currently free to take.

Our net control operator for next week will be [call sign of following week's net control].

The Pikes Peak Radio Amateur Association wishes to thank all the stations that joined us this evening, and the CMRG for the use of their 147.345 and 448.100 repeaters. I hope to hear you all next Thursday evening at 2000 hours (8:00 pm) for our next PPRAA two-meter net.

This is **[your call sign]** closing the net at **[time]** with a total of **[number]** check-ins. We are now returning the repeater to regular amateur use. 73 everyone! **[Your call sign]**, clear.

Celebrating 10 Years of Summits On The Air in Colorado

Bob Witte, KØNR bob@k0nr.com

The Summits On The Air (SOTA) program originated in the United Kingdom but has propagated to most countries around the world. The program came to Colorado on May 1st, 2010 with Steve/WGØAT sending a CQ from Mount Herman, just west of Monument. Today, the SOTA program in Colorado (called WØC-SOTA) is very active with roughly 180 activators that operate from Colorado summits.

To celebrate our 10th Anniversary, <u>WØC-SOTA</u> is organizing a **10-10-10 Event** with a challenge for Activators and Chasers alike. (Activators operate from summits, Chasers try to contact them.)

Activator challenge: Activate **10** (or more) **10K** feet (or higher) summits (in Colorado/WØC) within **10 days**.

Chaser challenge: Chase Activators on **10 different** (or more) qualifying WØC summits (**10K** or higher) within the **10 days**.

Event Date: We will kick-off the event in conjunction with the <u>Colorado 14er event</u> on August 7th, 2021 and conclude on August 16th.

Everybody is invited to participate, either as an Activator or a Chaser. Block off these days in your calendar now and start planning for how you can participate. Feel free to operate as much or as little as you would like. It is all about having fun messing around with radios. Any HF, VHF or UHF band can be used for making SOTA contacts, with the most popular ones being 40m (CW & SSB), 20m (CW & SSB) and 2m (FM).

There will be a leaderboard on the <u>WOC-SOTA</u> website showing all participants who meet one of the challenges. More details will be announced on the WØC-SOTA Website as soon as they are hashed out.

For more information on the SOTA program in general, see the worldwide SOTA website.

Full Disclosure: May 1 is actually the 11th Anniversary, but the COVID-19 Pandemic interfered in 2020, so we are catching up.



Figure: Steve/WGØAT operates HF phone from a SOTA summit in Colorado.

PIKES PEAK RADIO AMATEUR



	RADIO AMATEUR ANDO	
firming QS	iO,	
_	MUz Vour sige:	

Radio	Confirm	ning QSO			.,	UTC
Mode	Frequency	MHz	You	r sigs:	• •	
Transceiver:		Antenna:				
Operator:				Grid:	DM78tt	
Mailing addres	ss: PO Box 16521, Co	lorado Spring	s, CO	80935		
Station Location	on: Ellicott, CO	PSE	QSL	TNX		

Email: station@ppraa.org

Major Events

PPRAA Awards Program

I have been the Awards/Recognition committee chair for almost 20 years. Awards have been issued when applied for. I just reviewed my logs and found I qualified for the VUCC award with 116 grid squares worked on 6 meters. If folks will let me know what they have qualified for and fill out an excel log data sheet I will print out a very nice certificate.

Certificates can be printed for regular achievements or a goal you set for yourself.

Mike WV7T Wv7t@aol.com

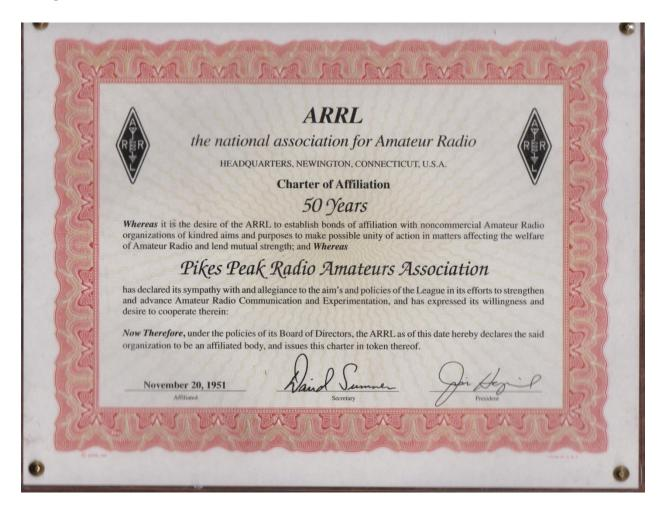
I am cutting back on my ham radio activities as other matters have arisen I must concentrate on.

These I will be available to provide:

Technician and General class license <u>tutoring</u>
Hands on skills
Ham equipment and accessories
Club asset manager

Award-Recognition program chairperson (We do have an awards program in PPRAA) Lots of advice


I can be contacted at 719-229-8610 or wv7t@aol.com Mike WV7T



This was 2001 when PPRAA was 50 year ARRL affiliation.

This year 2021 is 70 year PPRAA affiliation.

Nice job folks.



July 25, 2001

JIM HAYNIE
WISER PRESIDENT
JOEL M. HARRISON
WAZU, PRESIDENT
KAY C. CRAIGIE
WISE WISE PRESIDENT
JOHN C. KANODE
NAUM WISE PRESIDENT
RODNEY J. STAFFORD
WINDO, VICE PRESIDENT
INTERMITIONAL APPAIRS
JAMES E. MCCOBB
WILLU, TREASURER
DAYND SUMMER
KIZZ, EXECUTIVE VICE PRESIDENT
SECRETARY
BARRY J. SHELLEY
BARRY J. SHELLEY
WINNYC, CHEF PRANCIAL OFFICER

USIL

Pikes Peak Radio Amateur Assoc 1420 North Gate Rd Colorado Springs CO 80921-3025

Dear Sidney W 1/28/01

Congratulations on 50 years of affiliation with the ARRL! We have prepared a special certificate to commemorate this achievement. The certificate will be mailed to you directly, or sent to your Division Director. If a certificate is not enclosed with this letter, your Division Director, or another League Official, will present it to your club. The League Official selected for presenting the certificate to your club will contact your Club President or ARRL Liaison to make arrangements.

The League's affiliated clubs have been the backbone of organized Amateur Radio for more than 80 years. Amateur Radio classes, TVI committees, equipment exchange and camaraderie are just a few benefits offered to club members. Your club, the League, and Amateur Radio as a whole have grown during our long association. Who knows what's in the future? We do know, however, that clubs like yours will continue to meet and shape the challenges and opportunities the Amateur Radio Service encounters daily.

We hope the next 50 years of affiliation will be as enjoyable and beneficial as the first 50!

73.

Marque Bourgoin, KB1D(0)
Margie Bourgoin, KB1D(0)

Club & Educational Correspondent

AMERICAN RADIO RELAY LEAGUE

ADMINISTRATIVE HEADQUARTERS *225 MAIN STREET * NEWINGTON, CONNECTICUT, USA 06111-1494
TELEPHONE 860-594-0200 * FAX 860-594-0259 * INTERNET: hq@ard.org * WWW: http://www.ard.org/

2021 is the 70th year of PPRAA ARRL affiliation.
That is a long time!

You shop. Amazon gives.

I'm somewhat dismayed that there are only 18 households contributing via their King Soopers accounts. Seems that many people had obtained the KS gift cards several years back, before they changed it to simply being a selection on their account.

Perhaps we should try to make it clearer just how it's done.

- 1) Go to kingsoopers.com.
- 2) Log in to your account.
- 3) Scroll down to, and select Community Rewards.
- 4) Search for and Add 'Pikes Peak Radio Amateur Association Inc.' (Organization Number MK867) as your target.

That's all it takes.

It shows (me) that I contributed \$18.85 last quarter. So, I guess mine made up slightly more than 10% of the total.

(Of course, maybe some PPRAA members could be directing contributions to another organization.)

Dennis

Amateur Radio Emergency Links Info

Amateur Radio and Emergency Communications
https://alertfind.com/amateur-radio-and-emergency-communications/

Disaster Preparedness on a Budget https://couponfollow.com/research/disaster-preparedness-on-a-budget

From the annals of PPRAA history

December 1982: The next part on computers by Al ADØZ appears in the Ø-Beat. This one is all about microprocessors. Members were asked at the meeting to suggest ideas for a place to hold next year's hamfest. Ken WØTGL is coordinating the amateur radio effort to support the Olympic Committee and the 1983 National Sports Festival coming here. December's program will be Home Brew Night. Don and Joyce Lohse had a new son, Charles Frederick, on November 10th

Parker Radio Association

PPRAA Team,

Be sure to join us for our weekly nets Monday and Tuesday evenings!

First, Monday, at 8:30pm, on D-Star XRF223B, the PRA holds its D-Star net. There is plenty of conversations from everything digital to the latest projects and devices... from DStar / DMR / Fusion / Brandmeister / Hotspots, and even CW. This can be accessed via your local hotspot. Also, many have linked via the WOCDS 2M repeater as well. Considering our KOPRA repeater is being relocated, using the WOCDS 2M side would be best (please follow common/courteous practice when linking).

Second, at 8:00pm on Tuesday, is the PRA weekly analog net on the W0CFI 448.675 – (100Hz) repeater. This is a great way to catch up on the happenings of the PRA and is a great environment to ask any question related to the hobby or to give yourself some bragging rights on a recent license, upgrade, or new piece of equipment.

We'll see you on the air!

73, KØPRA Your Friends at the Parker Radio Association www.facebook.com/parkerradioassociation parkerradio.org @ParkerCORadio

ARRL Outgoing QSL Bureaus

www.arrl.org/outgoing-qsl-service

ARRL affiliated-club stations may use the service when submitting club QSLs for its members in bulk ("pooling" their members cards together in one package) by indicating the club name inside the package. Club secretaries should check club affiliation on the ARRL web site to ensure that their affiliation is current. In a "pooled" package, each club member using this service <u>must also be an ARRL member</u>. Cards should be sorted "en masse" by prefix and a proof of membership should be enclosed for each ARRL member. QSLs for unaffiliated club calls may also be sent via the outgoing bureau to foreign destinations if the trustee of the club call is a member in good standing. The trustee's proof of membership must be included with the club call-QSLs.



Here are the statistics from our January 08, 2022 VE session. January 08, 2022

- 4 Applicants
- 3 New Technician
- 1 Upgrade to General

December 11, 2021

- 14 Applicants
- 5 New Technician
- 1 New General
- 7 Upgrade to General
- 1 Upgrade to Amateur Extra

--

73

Dennis Major, NØABC
Laurel ARC VEC, Regional Coordinator #10 / Ø
(CO, IA, KS, MN, MO, ND, NE, SD)
Pikes Peak Radio Amateur Association VE Team Leader

PPRAA VE EXAMS

(MONTHLY)

PPRAA VE session has relocated and will be held at 10:00 am on the second Saturday of the month at Pikes Peak Regional Office of Emergency Management

3755 Mark Dabling Blvd, Colorado Springs, CO 80907, USA

Organizer: ve@ppraa.org

TESTING IS FREE. Applicants will need the following items at the session:

- 1. A valid PHOTO ID, driver's license preferred (if you do not have a valid photo ID, please call for alternative identification requirements).
- 2. Your FRN NUMBER (Please obtain in advance of the session).
- 3. A copy of your amateur radio license (if any).
- 4. The ORIGINAL of any relevant CSCEs you have AND a PHOTOCOPY for the VE Team to keep.

PPRAA VE Team policy, as with many VE Teams, is to not allow same day retests on failed exams. Anyone passing their Technician Class examination at a PPRAA test session will receive a free year's membership to the Pikes Peak Radio Amateur Association.

Jim Bishop kd0kql@hotmail.com, 719 332-5283, 000PPRAA VE Contact



MARC VE EXAMS

(January, March, May, July, September, November)

The Mountain Amateur Radio Club (MARC) VE Team conducts VE exam sessions in Woodland Park every odd month at 10 am on the first Saturday

in the Community Meeting Room of the Woodland Park Library, 218 East Midland Avenue. The MARC VE Team is affiliated with the ARRL/VEC and examinations for all classes of license will be offered.


Full information, including driving directions to the Woodland Park Library, is available under "VE Sessions" on the MARC website at http://www.nx0g.org/ve.html or contact Wes Wilson (KØHBZ) at k0hbz@arrl.net or call (719) 687-8758.

If attending, please BE SURE to bring the following items to the session:

A valid PHOTO ID, driver's license preferred (if you do not have a valid photo ID, please call for alternative identification requirements).

- 1. Your FRN NUMBER (now required this includes children Please obtain in advance of the session).
- 2. Your ORIGINAL amateur radio license (if any) AND a PHOTOCOPY for the VE Team to keep.
- 3. The ORIGINAL of any relevant CSCEs you have AND a PHOTOCOPY for the VE Team to keep.
- 4. Cash, Check or Money Order for \$15 (standard ARRL VE Fee). Checks and money orders should be made out to MARC and covers all the different exams you wish to take at the VE session.

MARC VE Team policy, as with many VE Teams, is to not allow same day retests on failed exams. For already licensed hams, MARC members should be monitoring the MARC repeater system 146.820- or 448.650- (both 107.2 Hz) if you need help with talk-in. 73 Dean Buckhouse



The Successful Ham Radio Operator's Handbook

This new book is aimed at new or returning hams to help them understand the practical aspects of the hobby, how to use their radios, build antennas and baluns, and get on the air successfully. In it you will find explanations of how the various parts of your ham radio - the transmitter and receiver — work, plus how these are being implemented using software defined radio technology. Operating techniques for VHF/UHF repeaters, HF radio DXing techniques, and the new digital modes are covered. Radio propagation, antennas, transmission lines, SWR and the mysteries of baluns are explained. Building your HF station, choosing a radio, connecting your radio to a computer, and mobile and portable operation are extensively covered.

Both the pdf and spiral-bound printed versions are available from Lulu.com, and the print copy is also sold by DX Engineering. You can find them via the links below:

http://www.ke7x.com/successful/ordering-the-successful-ham-radio-operator-s-handbook

Here is a link that describes the book in more detail:

http://www.ke7x.com/successful

Follow us on www.facebook.com/KE7XBOOKS to keep up-to-date on book news and to be notified of book discounts at www.lulu.com.

This book has 267 pages, 211 figures and diagrams, and 53 tables of data to make understanding the sometimes complicated ham radio operations much easier. The book follows KE7X's philosophy of presenting material in several forms to accommodate people with different learning styles -- reading, visualizing, hands-on -- with the many figures and text explanations and there are hands-on exercises throughout the book that can help you learn

more about your particular radio.

Follow us on www.facebook.com/KE7XBOOKS to keep up-to-date on book news and to be notified of book discounts at www.lulu.com.

One instructor for new and advanced ham classes has said, "This book is exactly what is needed. I've seen some other books targeting the new hams that are less than satisfying both technically and in content but this one is right on the mark and covers so much information that I so often get asked about, during and after teaching classes."

Here are more details on the content:

- With nearly 110 years of ham radio experience between them, the authors are still
 excited about the challenges this wonderful hobby offers. The Successful Ham Radio
 Operator's Handbook will guide you when exploring some of these.
- Its goal is to help new operators and returning old-timers learn about the breadth of exciting ham radio activities and challenges available today.
- It answers the question "Why is ham radio relevant in the Internet age?"
- It covers a wide range of topics, helping the reader to understand the excitement of different facets of ham radio and to choose a challenging and exciting activity to pursue.
- It helps the reader better understand how the radio works. Many hams only use a small fraction of the features of their radio. For example, if you understand how a noise blanker or a roofing filter or the AGC works, you will be able to more easily use these, and other, features of your radio to your benefit.
- It provides exercises designed to apply the knowledge to cement your understanding of how your radio works without being radio-specific. It is good for all makes and models.
- It helps the reader get enough background to understand much of the jargon hams who pursue special activities, such as the various digital modes, VHF contesting and moon bounce. It quickly takes the novitiate reader to higher level of understanding and provides URLs and websites that help the reader go deeper into new interests.
- Antennas remain a key area where all hams can still successfully experiment and create
 a key part of their station. This book provides information to help new hams get started
 cutting their own verticals and dipoles. It explains why some popular multiband
 antennas may have compromises that impact performance.
- It gives practical guidelines about choosing transmission lines and building and using baluns and chokes.
- Digital modes such as RTTY, PSK and the new WSTJ modes are explained. The computer-to-radio connections needed for these modes are discussed and illustrated.
- Many hams are motivated by public service and emergency preparedness. This book describes typical local emergency organizations and national networks.
- Hams who like to operate while traveling will find practical information on reciprocal international agreements and how to get permission to operate legally.

Online Practice Test Sites



Study for your Amateur Radio License exam:

Technician (2018-2022)
General (2019-2023)
Amateur Extra (2019-2020)
Other...

HamExam.org Amateur Radio Practice Exams

Log in using https://hamexam.org or click register to create an account. If this is your first visit to the site, please read my brief introduction.

QRZ.COM https://www.grz.com/hamtest/

Eham https://www.eham.net/exams/

AA9PW.COM

Membership Application Pikes Peak Radio Amateur Association, Inc. P.O. Box 16521, Colorado Springs, Colorado 80935

Name		Nickname	
Email address		_ Address	
Telephone			
City	State	Zip	
Call Sign License Class_			
Are you an ARRL Member? "Yes "No			
Additional family members residing at sam	ne address		
Additional family members residing at sam		Class	ARRL: "Y "N
Name	Call		
,	Call	Class	ARRL: "Y "N
Name	Call Call Call	Class Class	ARRL: "Y "N ARRL: "Y "N "
NameName	Call Call Call " Family	Class Class Membership \$1	ARRL: "Y "N ARRL: "Y "N " 8/yr

Mail to: PO Box 16521, Colorado Springs, CO 80935, with check or money order or Scan and email to treasurer@ppraa.org, and pay with Paypal on www.ppraa.org or Deliver to PPRAA Treasurer in person